

|| Jai Sri Gurudev|| Sri Adichunchanagiri Shikshana Trust®



INSTITUTE OF TECHNOLOGY SJB

No. 67, BGS Health & Education City, Dr. Vishnuvardhan Road, Kengeri, Bengaluru -560060 Accredited by NAAC, Accredited by NBA. Certified by ISO 9001-2015









Department of Computer Science & Engineering

Notes

Subject: Automata Theory & Computability

Subject Code: 18CS54

Sem: V

Automata Theory and computability

Subject Code: 17CS54/18CS54 Hours/Week : 04 Total Hours : 40

PART – A

Module – 1

Introduction to Finite Automata: Introduction to Finite Automata; The central concepts of Automata theory; Deterministic finite automata; finite automata

Finite Automata, Regular Expressions: An application of finite automata; Finite automata with Epsilon-transitions; Regular expressions; Finite Automata and Regular Expressions; Applications of Regular Expressions

Module – 2

Regular Languages, Properties of Regular Languages: Regular languages; Proving languages not to be regular languages; Closure properties of regular languages; Decision properties of regular languages; Equivalence and minimization of automata

Context-Free Grammars And Languages : Context –free grammars; Parse trees; Applications; Ambiguity in grammars and Languages .

8 Hours

Module – 3

Pushdown Automata: Definition of the Pushdown automata; the languages of a PDA; Equivalence of PDA"s and CFG"s; Deterministic Pushdown

Properties of Context-Free Languages: Normal forms for CFGs; The pumping lemma for CFGs; Closure properties of CFLs

Module – 4

Introduction To Turing Machine: Problems that Computers cannot solve; The turning machine; Programming techniques for Turning Machines; Extensions to the basic Turning Machines; Turing Machine and Computers.

Module – 5

Undecidability: A Language that is not recursively enumerable; An Undecidable problem that is RE; Post^{*}'s Correspondence problem; Other undecidable problems.

17CS54/18CS54

I.A. Marks: 40

Exam Hours: 03

Exam Marks: 60

8 Hours

8 Hours

8 Hours

8 Hours

Text Books:

1. John E. Hopcroft, Rajeev Motwani, Jeffrey D.Ullman: Introductionto Automata Theory, Languages and Computation, 3rd Edition, Pearson Education, 2007.

(Chapters: 1.1, 1.5, 2.2 to 2.5, 3.1 to 3.3, 4, 5, 6, 7, 8.1 to 8.4, 8.6, 9.1, 9.2, 9.4.1, 9.5) **Reference Books:**

1. K.L.P. Mishra: Theory of Computer Science, Automata, Languages, and Computation, 3rd Edition, PHI, 2007.

2. Raymond Greenlaw, H.James Hoover: Fundamentals of the Theory of Computation, Principles and Practice, Morgan Kaufmann, 1998. 44

3. John C Martin: Introduction to Languages and Automata Theory, 3rd Edition, Tata McGraw-Hill, 2007.

4. Thomas A. Sudkamp: An Introduction to the Theory of Computer Science, Languages and Machines, 3rd Edition, Pearson Education, 2006.

Table Of Contents	Page no
UNIT-1:INTRODUCTION TO FINITE AUTOMATA:	5
1.1: Introduction to finite Automata	
1.2 : Central concepts of automata theory	
1.3: Deterministic finite automata	
1.4:Non deterministic finite automata	
UNIT-2:FINITE AUTOMATA, REGULAR EXPRESSIONS	22
2.1 An application of finite automata	
2.2 Finite automata with Epsilon transitions	
2.3 Regular expressions	
2.4 Finite automata and regular expressions	
2.5Applications of Regular expressions	
UNIT- 3: PROPERTIES OF REGULAR LANGUAGES 3.1 Regular languages	38
3.2 proving languages not to be regular languages	
3.3 closure properties of regular languages	
3.4 decision properties of regular languages	
3.5 equivalence and minimization of automata	
UNIT-4:Context Free Grammar and languages 4.1 Context free grammars	57
4.2 parse trees	
4.3 Applications	
4.4 ambiguities in grammars and languages	

68

- 5.1: Definition of the pushdown automata
- 5.2: The languages of a PDA
- 5.3: Equivalence of PDA and CFG
- 5.4: Deterministic pushdown automata

Unit-6: PROPERTIES OF CONTEXT FREE LANGUAGES 78

- 6.1 Normal forms for CFGS
- 6.2The pumping lemma for CFGS
- 6.3 closure properties of CFLS

UNIT -7: INTRODUCTION TO TURING MACHINES 98

- 7.1 problems that computers cannot solve
- 7.2 The Turing machine
- 7.3 Programming techniques for turing machines
- 7.4 Extensions to the basic turing machines
- 7.5 Turing machines and computers

Unit-8: Undesirability 109

- 8.1: A language that is not recursively enumerable
- 8.2: a un-decidable problem that is RE
- 8.3: Posts correspondence problem
- 8.4: Other undecidable problem

ATC

FORMAL LANGUAGES AND AUTOMATA THEORY UNIT-1:INTRODUCTION TO FINITE AUTOMATA:

- 1.1: Introduction to finite Automata
- 1.2 : Central concepts of automata theory
- 1.3: Deterministic finite automata
- 1.4:Non deterministic finite automata

1.1: Introduction to finite automata

In this chapter we are going to study a class of machines called finite automata. Finite automata are computing devices that accept/recognize regular languages and are used to model operations of many systems we find in practice. Their operations can be simulated by a very simple computer program. A kind of systems finite automata can model and a computer program to simulate their operations are discussed.

Formal definition

Automaton

An **automaton** is represented formally by a <u>5-tuple</u> ($Q, \Sigma, \delta, q_0, F$), where:

- Q is a finite set of *states*.
- Σ is a finite set of <u>symbols</u>, called the <u>alphabet</u> of the automaton.
- δ is the **transition function**, that is, $\delta: Q \times \Sigma \rightarrow Q$.
- q_0 is the *start state*, that is, the state of the automaton before any input has been processed, where $q_0 \diamondsuit Q$.
- F is a set of states of Q (i.e. F�) called **accept states**.

Input word

An automaton reads a finite <u>string</u> of symbols $a_1, a_2, ..., a_n$, where $a_i \diamondsuit \Sigma$, which is called an *input word*. The set of all words is denoted by Σ^* .

Run

A *run* of the automaton on an input word $w = a_1, a_2, ..., a_n \bigotimes \Sigma^*$, is a sequence of states $q_0, q_1, q_2, ..., q_n$, where $q_i \bigotimes u$ such that q_0 is the start state and $q_i = \delta(q_{i-1}, a_i)$ for $0 < i \le n$. In words, at first the automaton is at the start state q_0 , and then the automaton reads symbols of the input word in sequence. When the automaton reads symbol a_i it jumps to state $q_i = \delta(q_{i-1}, a_i)$. q_n is said to be the *final state* of the run.

Accepting word

A word w $\mathbf{\Phi}\Sigma^*$ is accepted by the automaton if $q_n \mathbf{\Phi}$.

Recognized language

An automaton can recognize a <u>formal language</u>. The language L $\mathbf{\Phi}\Sigma^*$ recognized by an automaton is the set of all the words that are accepted by the automaton. Recognizable languages

The <u>recognizable languages</u> are the set of languages that are recognized by some automaton. For the above definition of automata the recognizable languages are <u>regular languages</u>. For different definitions of automata, the recognizable languages are different.

1.2 :concepts of automata theory

Automata theory is a subject matter that studies properties of various types of automata. For example, the following questions are studied about a given type of automata.

• Which class of formal languages is recognizable by some type of automata? (Recognizable languages)

- Are certain automata *closed* under union, intersection, or complementation of formal languages? (Closure properties)
- How much is a type of automata expressive in terms of recognizing class of formal languages? And, their relative expressive power? (Language Hierarchy)

Automata theory also studies if there exist any <u>effective algorithm</u> or not to solve problems similar to the following list.

- Does an automaton accept any input word? (emptiness checking)
- Is it possible to transform a given non-deterministic automaton into deterministic automaton without changing the recognizable language? (Determinization)
- For a given formal language, what is the smallest automaton that recognizes it? (<u>Minimization</u>).

Classes of automata

The following is an incomplete list of types of automata.

Automata	Recognizable language
Deterministic finite automata(DFA)	regular languages
Nondeterministic finite automata(NFA)	regular languages
Nondeterministic finite automata with ϵ -transitions (FND- ϵ or ϵ -NFA)	regular languages
Pushdown automata (PDA)	context-free languages
Linear bounded automata (LBA)	context-sensitive language
Turing machines	<u>recursively enumerable</u> <u>languages</u>
Timed automata	
Deterministic Büchi automata	<u>ω-limit languages</u>
Nondeterministic Büchi automata	<u>ω-regular languages</u>
Nondeterministic/Deterministic Rabin automata	ω-regular languages
Nondeterministic/Deterministic Streett automata	ω-regular languages
Nondeterministic/Deterministic parity automata	ω-regular languages
Nondeterministic/Deterministic Muller automata	ω-regular languages
1.3 :Deterministic finite automata	

Definition: A DFA is 5-tuple or quintuple $M = (Q, \sum, \Delta, q_0, A)$ where

Q is non-empty, finite set of states.

 \sum is non-empty, finite set of input alphabets.

 Δ is transition function, which is a mapping from Q x \sum to Q.

ATC

 $q_0 \in Q$ is the start state.

 $A \subseteq Q$ is set of accepting or final states.

Note: For each input symbol *a*, from a given state there is exactly one transition (there can be no transitions from a state also) and we are sure (or can determine) to which state the machine enters. So, the machine is called **Deterministic** machine. Since it has finite number of states the machine is called Deterministic finite machine or Deterministic Finite Automaton or Finite State Machine (FSM).

The language accepted by DFA is

$$L(M) = \{ w \mid w \in \sum^* and \Delta^*(q_0, w) \in A \}$$

The non-acceptance of the string *w* by an FA or DFA can be defined in formal notation as:

$$L(M) = \{ w \mid w \in \sum^* and \Delta^*(q_0, w) \notin A \}$$

Obtain a DFA to accept strings of a's and b's starting with the string ab

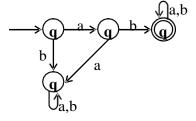


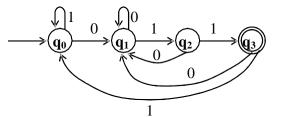
Fig.1.1 Transition diagram to accept string ab(a+b)*

So, the DFA which accepts strings of a"s and b"s starting with the string *ab* is given by $M = (Q, \sum, \Delta, q_0, A)$ where

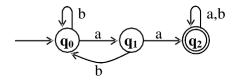
 $Q = \{q_0, q_1, q_2, q_3\}$ $\sum = \{a, b\}$ $q_0 \text{ is the start state}$ $A = \{q_2\}.$ $\Delta \text{ is shown the transition table 2.4.}$

		←Σ	$\Sigma \rightarrow$
	Δ	a	b
ſ	$\rightarrow q_0$	q_1	q_3
tates .	q_1	q ₃	\mathbf{q}_2
- Sta	(q_2)	q_2	\mathbf{q}_2
Ť	q_3	q_3	q_3

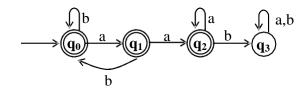
Draw a DFA to accept string of 0's and 1's ending with the string 011.



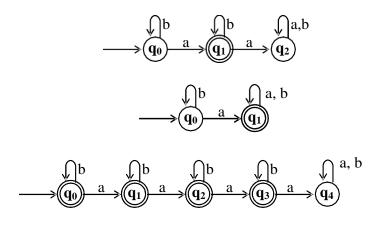
Obtain a DFA to accept strings of a's and b's having a sub string aa



Obtain a DFA to accept strings of a's and b's except those containing the substring aab.

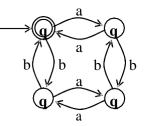


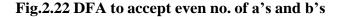
Obtain DFAs to accept strings of a's and b's having exactly one a,

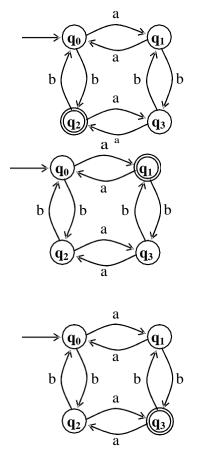


Obtain a DFA to accept strings of a's and b's having even number of a's and b's

The machine to accept even number of a"s and b"s is shown in fig.2.22.







Regular language

Definition: Let $M = (Q, \sum, \Delta, q_0, A)$ be a DFA. The language L is regular if there exists a machine M such that L = L(M).

* Applications of Finite Automata *

String matching/processing

Compiler Construction

The various compilers such as C/C++, Pascal, Fortran or any other compiler is designed using the finite automata. The DFAs are extensively used in the building the various phases of compiler such as

- Lexical analysis (To identify the tokens, identifiers, to strip of the comments etc.)
- Syntax analysis (To check the syntax of each statement or control statement used in the program)
- Code optimization (To remove the un wanted code)
- Code generation (To generate the machine code)

Other applications- The concept of finite automata is used in wide applications. It is not possible to list all the applications as there are infinite number of applications. This section lists some applications:

1. Large natural vocabularies can be described using finite automaton which includes the applications such as spelling checkers and advCSErs, multi-

language

- dictionaries, to indent the documents, in calculators to evaluate complex expressions based on the priority of an operator etc. to name a few. Any editor that we use uses finite automaton for implementation.
- 2. Finite automaton is very useful in recognizing difficult problems i.e., sometimes it is very essential to solve an un-decidable problem. Even though there is no general solution exists for the specified problem, using theory of computation, we can find the approximate solutions.
- 3. Finite automaton is very useful in hardware design such as circuit verification, in design of the hardware board (mother board or any other hardware unit), automatic traffic signals, radio controlled toys, elevators, automatic sensors, remote sensing or controller etc.

In game theory and games wherein we use some control characters to fight against a monster, economics, computer graphics, linguistics etc., finite automaton plays a very important role

1.4 : Non deterministic finite automata(NFA)

Definition: An NFA is a 5-tuple or quintuple $M = (Q, \sum, \Delta, q_0, A)$ where

Q is non empty, finite set of states.

 \sum is non empty, finite set of input alphabets.

 Δ is transition function which is a mapping from

Q x { Σ U E} to subsets of 2^Q. This function shows

the change of state from one state to a set of states

based on the input symbol.

 $q_0 \in Q$ is the start state.

 $A \subseteq Q$ is set of final states.

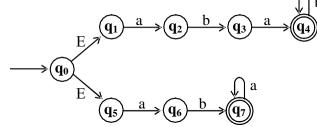
Acceptance of language

Definition: Let $M = (Q, \sum, \Delta, q_0, A)$ be a DFA where Q is set of finite states, \sum is set of input alphabets (from which a string can be formed), Δ is transition function from Q x $\{\sum UE\}$ to 2^Q , q_0 is the start state and A is the final or accepting state. The string (also called language) *w* accepted by an NFA can be defined in formal notation as:

$$\begin{split} L(M) = \{ \ w \mid w \in \sum^* \text{and } \Delta^*(q_0, w) = Q \text{ with at least one} \\ Component \text{ of } Q \text{ in } A \} \end{split}$$

Obtain an NFA to accept the following language $L = \{w \mid w \in abab^n \text{ or } aba^n \text{ where } n \ge 0\}$

The machine to accept either $abab^n$ or aba^n where $n \ge 0$ is shown below:



Conversion from NFA to DFA

Let $M_N = (Q_N, \sum_N, \Delta_N, q_0, A_N)$ be an NFA and accepts the language $L(M_N)$. There should be an equivalent DFA $M_D = (Q_D, \sum_D, \Delta_D, q_0, A_D)$ such that $L(M_D) = L(M_N)$. The procedure to convert an NFA to its equivalent DFA is shown below: Step1:

The start state of NFA M_N is the start state of DFA M_D . So, add q_0 (which is the start state of NFA) to Q_D and find the transitions from this state. The way to obtain different transitions is shown in step2.

Step2:

For each state $[q_i, q_j, \dots q_k]$ in Q_D , the transitions for each input symbol in \sum can be obtained as shown below:

1. $\Delta_D([q_i, q_j, \dots, q_k], a) = \Delta_N(q_i, a) \cup \Delta_N(q_j, a) \cup \dots \dots \Delta_N(q_k, a)$

 $= [q_1, q_m, ..., q_n]$ say.

- 2. Add the state $[q_1, q_m, \dots, q_n]$ to Q_D , if it is not already in Q_D .
- 3. Add the transition from [q_i, q_j,...,q_k] to [q₁, q_m,...,q_n] on the input symbol *a* iff the state [q₁, q_m,...,q_n] is added to Q_D in the previous step.

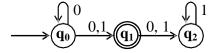
Step3:

The state $[q_a, q_b, ..., q_c] \in Q_D$ is the final state, if at least one of the state in $q_a, q_b, ..., q_c \in A_N$ i.e., at least one of the component in $[q_a, q_b, ..., q_c]$ should be the final state of NFA.

Step4:

If epsilon ($\varepsilon\,$) is accepted by NFA, then start state q_0 of DFA is made the final state.

Convert the following NFA into an equivalent DFA.



Step1: q_0 is the start of DFA (see step1 in the conversion procedure).

So,
$$Q_D = \{[q_0]\}$$
 (2.7)

Step2: Find the new states from each state in Q_D and obtain the corresponding transitions.

Consider the state [q₀]:

When a = 0 $\Delta_{D}([q_{0}], 0) = \Delta_{N}([q_{0}], 0)$ $= [q_{0}, q_{1}]$ (2.8) When a = 1 $\Delta_{D}([q_{0}], 1) = \Delta_{N}([q_{0}], 1)$

$$= [q_1]$$

(2.9)

Since the states obtained in (2.8) and (2.9) are not in $Q_D(2.7)$, add these two states to Q_D so that

$$Q_{\rm D} = \{ [q_0], [q_0, q_1], [q_1] \}$$
(2.10)

The corresponding transitions on a = 0 and a = 1 are shown below.

		<∑	►
	Δ	0	1
	$[q_0]$	$[q_0, q_1]$	[q ₁]
Q	$[q_0, q_1]$		
¥	[q ₁]		

Consider the state [q₀, q₁]:

When a = 0 $\Delta_{\rm D}([q_0,$ q_1], = $\Delta_N([q_0, q_1], 0)$ 0) = $\Delta_{N}(q_{0}, 0) \cup \Delta_{N}(q_{1}, 0)$ $= \{q_0, q_1\}$ $U \{q_2\}$ $= [q_0, q_1, q_2]$ (2.11)When a = 1 $\Delta_{\rm D}([q_0, q_1], = \Delta_{\rm N}([q_0, q_1], 1))$ 1) $= \Delta_{\rm N}(q_0, 1) \ U \ \Delta_{\rm N}(q_1, 1)$ $= \{q_1\} \cup \{q_2\}$ $= [q_1, q_2]$ (2.12)

Since the states obtained in (2.11) and (2.12) are the not defined in Q_D (see 2.10), add these two states to Q_D so that

 $Q_{D} = \{ [q_{0}], [q_{0}, q_{1}], [q_{1}], [q_{0}, q_{1}, q_{2}], [q_{1}, q_{2}] \}$ (2.13)

and add the transitions on a = 0 and a = 1 as shown below:

	•	Σ	>
	Δ	0	1
Î	$[q_0]$	$[q_0, q_1]$	[q ₁]
	$[q_0, q_1]$	$[q_0, q_1, q_2]$	$[q_1, q_2]$
Q	[q ₁]		
	$[q_0, q_1,$		
¥	q ₂]		
	$[q_1, q_2]$		

Consider the state [q₁]:

When a = 0

$$\Delta_{D}([q_{1}], 0) = \Delta_{N}([q_{1}], 0)$$

$$= [q_{2}]$$

$$(2.14)$$

When a = 1

$$\Delta_{D}([q_{1}], 1) = \Delta_{N}([q_{1}], 1)$$

= [q_2]
(2.15)

Since the states obtained in (2.14) and (2.15) are same and the state q_2 is not in Q_D (see 2.13), add the state q_2 to Q_D so that

 $Q_{D} = \{[q_{0}], [q_{0}, q_{1}], [q_{1}], [q_{0}, q_{1}, q_{2}], [q_{1}, q_{2}], [q_{2}]\} \quad (2.16)$

and add the transitions on a = 0 and a = 1 as shown below:

	•	Σ	>
	Δ	0	1
Î	$[q_0]$	$[q_0, q_1]$	[q ₁]
	$[q_0, q_1]$	$[q_0, q_1, q_2]$	$[q_1, q_2]$
Q	[q ₁]	[q ₂]	[q ₂]
1	$[q_0, q_1,$		
Ţ	q ₂]		
•	$[q_1, q_2]$		
	[q ₂]		

Consider the state [q₀,q₁,q₂]:

When a = 0

$$\Delta_{D}([q_{0},q_{1},q_{2}], = \Delta_{N}([q_{0},q_{1},q_{2}], 0)$$

$$= \Delta_{N}(q_{0}, 0) \cup \Delta_{N}(q_{1}, 0) \cup \Delta_{N}(q_{2}, 0)$$

$$= \{q_{0},q_{1}\} \cup \{q_{2}\} \cup \{\Phi\}$$

$$= [q_{0},q_{1},q_{2}]$$

$$(2.17)$$
When $a = 1$

 $\Delta_{D}([q_{0},q_{1},q_{2}], = \Delta_{N}([q_{0},q_{1},q_{2}], 1)$ $1) = \Delta_{N}(q_{0}, 1) \cup \Delta_{N}(q_{1}, 1) \cup \Delta_{N}(q_{2}, 1)$ $= \{q_{1}\} \cup \{q_{2}\} \cup \{q_{2}\}$ $= [q_{1}, q_{2}]$

(2.18)

Since the states obtained in (2.17) and (2.18) are not new states (are already in Q_D , see 2.16), do not add these two states to Q_D . But, the transitions on a = 0 and a = 1 should be added to the transitional table as shown below:

	•	•Σ	>
	Δ	0	1
Î	$[q_0]$	$[q_0, q_1]$	[q ₁]
	$[q_0, q_1]$	$[q_0, q_1, q_2]$	$[q_1, q_2]$
Q	[q ₁]	[q ₂]	[q ₂]
	$[q_0, q_1,$	$[q_0, q_1, q_2]$	$[q_1, q_2]$
Ļ	q ₂]		
•	$[q_1, q_2]$		
	[q ₂]		

Consider the state [q₁,q₂]:

When $a = 0$		
$\Delta_{\rm D}([q_1,q_2], 0)$	=	$\Delta_{\rm N}([q_1,q_2],0)$
	=	$\Delta_{\mathrm{N}}(q_1,0) \mathrm{U} \Delta_{\mathrm{N}}(q_2,0)$
	=	$\{q_2\} \cup \{\Phi\}$
	=	[q ₂]
		(2.19)
When $a = 1$		
$\Delta_{\rm D}([q_1,q_2], 1)$	=	$\Delta_{\rm N}([q_1,q_2],1)$
	=	$\Delta_{\mathrm{N}}(\mathbf{q}_1, 1) \mathrm{U} \Delta_{\mathrm{N}}(\mathbf{q}_2, 1)$
	=	$\{q_2\} U \{q_2\}$
	=	[q ₂]
		(2.20)

Since the states obtained in (2.19) and (2.20) are not new states (are already in Q_D see 2.16), do not add these two states to Q_D . But, the transitions on a = 0 and a = 1 should be added to the transitional table as shown below:

	•	Σ	>
	Δ	0	1
T	$[q_0]$	$[q_0, q_1]$	[q ₁]
	$[q_0, q_1]$	$[q_0, q_1, q_2]$	$[q_1, q_2]$
Q	[q ₁]	[q ₂]	[q ₂]
	$[q_0, q_1,$	$[q_0, q_1, q_2]$	$[q_1, q_2]$
¥	q ₂]		
	$[q_1, q_2]$	[q ₂]	[q ₂]
	[q ₂]		

Consider the state [q₂]:

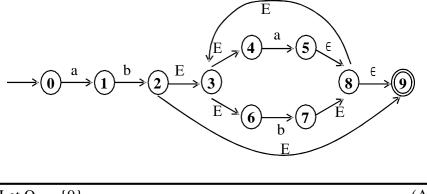
When a = 0 $\Delta_{D}([q_{2}], 0) = \Delta_{N}([q_{2}], 0)$ $= \{\Phi\}$ (2.21) When a = 1 $\Delta_{D}([q_{2}], 1) = \Delta_{N}([q_{2}], 1)$ $= [q_{2}]$ (2.22)

Since the states obtained in (2.21) and (2.22) are not new states (are already in Q_D , see 2.16), do not add these two states to Q_D . But, the transitions on a = 0 and a = 1 should be added to the transitional table. The final transitional table is shown in table 2.14. and final DFA is shown in figure 2.35.

Δ	0	1		
[q ₀]	$[q_0, q_1]$	[q ₁]		
$\overbrace{[q_0,q_1]}$	$[q_0, q_1, q_2]$	$[q_1, q_2]$		
	[q ₂]	[q ₂]		
(q_0,q_1,q_2)	$[q_0,q_1,q_2]$	$[q_1, q_2]$		
$[q_1,q_2]$	[q ₂]	[q ₂]		
[q ₂]	Φ	[q ₂]		
0 [q,q,q,q_2] 0	0 0, q 1] 1 1 [q 1, 0		(q 1)	0, 1 [q 2]

Fig.2.35 The DFA

Convert the following NFA to its equivalent DFA.



Let $Q_D = \{0\}$

(A)

(C)

Consider the state [A]:

When input is *a*:

$\Delta(A, a)$	=	$\Delta_{\rm N}(0, a)$
	=	{1}
		(B)
When input is <i>b</i> :		
$\Delta(A, b)$	=	$\Delta_{\rm N}(0, b)$
	=	$\{\Phi\}$
J 41		

Consider the state [B]:

When input is <i>a</i> :		
$\Delta(\mathbf{B}, \mathbf{a})$	=	$\Delta_{\rm N}(1, a)$
	=	$\{\Phi\}$
When input is <i>b</i> :		
$\Delta(\mathbf{B},\mathbf{b})$	=	$\Delta_{\rm N}(1, b)$
	=	{2}
	=	{2,3,4,6,9}

This is because, in state 2, due to E-transitions (or without giving any input) there can be transition to states 3,4,6,9 also. So, all these states are reachable from state 2. Therefore,

$$\Delta(B, b) = \{2, 3, 4, 6, 9\} = C$$

Consider the state [C]:

When input is *a*:

 $\Delta(C, a) = \Delta_{N}(\{2,3,4,6,9\}, a)$ $= \{5\}$ $= \{5, 8, 9, 3, 4, 6\}$ $= \{3, 4, 5, 6, 8, 9\}$ (ascending order) (D)

This is because, in state 5 due to E-transitions, the states reachable are $\{8, 9, 3, 4, 6\}$. Therefore,

 $\Delta(C, a) = \{3, 4, 5, 6, 8, 9\} = D$ When input is b: $\Delta(C, b) = \Delta_N(\{2, 3, 4, 6, 9\}, b)$ $= \{7\}$ $= \{7, 8, 9, 3, 4, 6\}$ $= \{3, 4, 6, 7, 8, 9\} (ascending order)$ (E)

This is because, from state 7 the states that are reachable without any input (i.e., E-transition) are $\{8, 9, 3, 4, 6\}$. Therefore,

 $\Delta(C, b) = \{3, 4, 6, 7, 8, 9\} = E$

Consider the state [D]:

When input is *a*:

$$\Delta(D, a) = \Delta_N(\{3,4,5,6,8,9\}, a)$$

= {5}
= {5, 8, 9, 3, 4, 6}
= {3, 4, 5, 6, 8, 9} (ascending order) (D)

When input is *b*:

$$\Delta(D, b) = \Delta_{N}(\{3,4,5,6,8,9\}, b)$$

$$= \{7\}$$

$$= \{7, 8, 9, 3, 4, 6\}$$

$$= \{3, 4, 6, 7, 8, 9\} \text{ (ascending order) (E)}$$

Consider the state [E]:

When input is a: $\Delta(E, a) = \Delta_{N}(\{3,4,6,7,8,9\}, a)$ $= \{5\}$ $= \{5, 8, 9, 3, 4, 6\}$ $= \{3, 4, 5, 6, 8, 9\}(ascending order)$ (D)

When input is *b*:

$$\Delta(E, b) = \Delta_{N}(\{3,4,6,7,8,9\}, b)$$

= {7}
= {7, 8, 9, 3, 4, 6}
= {3, 4, 6, 7, 8, 9}(ascending order)
(E)

Since there are no new states, we can stop at this point and the transition table for the DFA is shown in table 2.15.

•	Σ	>
Δ	a	b
А	В	-
B(-	С
C	D	Е
0	D	E
Ē	D	E
	Δ A B C D E	A B B - C D D D

 Table 2.15 Transitional table

The states C,D and E are final states, since 9 (final state of NFA) is present in C, D and E. The final transition diagram of DFA is shown in figure 2.36

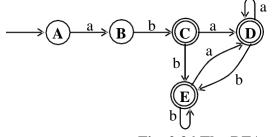


Fig. 2.36 The DFA

Unit 1: Recommended questions

- 1. Obtain a DFA to accept strings of a"s and b"s starting with the string ab
- 2. Draw a DFA to accept string of 0"s and 1"s ending with the string 011.
- 3. Obtain a DFA to accept strings of a"s and b"s having a sub string aa
- 4. Obtain a DFA to accept strings of a"s and b"s except those containing the substring aab.
- 5. Obtain DFAs to accept strings of a"s and b"s having exactly one a,
- 6. Obtain a DFA to accept strings of a"s and b"s having even number of a"s and b"s
- 7. Give Applications of Finite Automata *
- 8. Define DFA, \in NFA & Language?
- 9. (i) Write Regular expression for the following L = { $a^n b^m : m, n \text{ are even}$ } L = { $a^n, b^m : m > = 2, n > = 2$ }

(ii) Write DFA to accept strings of 0"s, 1"s & 2"s beginning with a 0 followed by odd number of 1"s and ending with a 2.

- 10. Design a DFA to accept string of 0"s & 1"s when interpreted as binary numbers would be multiple of 3.
- 11. Find ∈ closure of each state and give the set of all strings of length 3 or less accepted by automaton.

δ	E	a	b
$\rightarrow p$	{r}	{q}	{p,r}
q	Φ	{ p }	Φ
*r	$\{p,q\}$	{ r }	{ p }

12. Convert above automaton to a DFA

13. Write a note on Application of automaton.

UNIT-2:

FINITE AUTOMATA, REGULAR EXPRESSIONS

2.1 An application of finite automata

2.2 Finite automata with Epsilon transitions

2.3 Regular expressions

- 2.4 Finite automata and regular expressions
- 2.5 Applications of Regular expressions

2.1 An application of finite automata

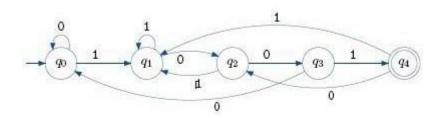
Applications of finite automata includes String matching algorithms, network protocols and lexical analyzers

String Processing

Consider finding all occurrences of a short string (*pattern string*) within a Long string (*text string*). This can be done by processing the text through a DFA: the DFA for all strings that *end* with the pattern string. Each time the accept state is reached, the current position in the text is output

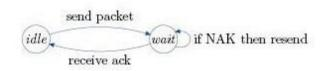
Example: Finding 1001

To find all occurrences of pattern 1001, construct the DFA for all strings ending in **1001**.



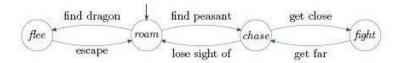
Finite-State Machines A *finite-state machine* is an FA together with actions on the arcs.

A trivial example for a communication link •



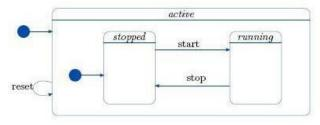
Example FSM: Bot Behavior

A bot is a computer-generated character in a video game.



State charts

State charts model tasks as a set of states and actions. They extend FA diagrams. Here is a simplified state chart for a stopwatch



Lexical Analysis

In compiling a program, the first step is *lexi-cal analysis*. This isolates keywords, identifiersetc., while eliminating irrelevant symbols. A *token* is a category, for example "identifier", "relation operator" or specific keyword. For example, *token RE* keyword then then variable name [a-zA-Z][a-zA-Z0-9]* where latter RE says it is any string of alphanumeric

characters starting with a letter.

A lexical analyzer takes source code as a string, and outputs sequence of *tokens*. For example, for i = 1 to max do x[i] = 0; **might have token sequence**

for id = num to id do id [id] = num sep As a token is identified, there may be an action. For example, when a number is identified, itsvalue is calculated

2.2 Finite automata with Epsilon transitions

We can extend an NFA by introducing a "feature" that allows us to make a transition on , the empty string. All the transition lets us do is spontaneously make a transition,

without receiving an input symbol. This is another mechanism that allows our NFA to be in multiple states at once. Whenever we take an edge, we must fork off a new "thread" for the NFA starting in the destination state.

Just as nondeterminism made NFA's more convenient to represent some problems than DFA's but were not more powerful, the same applies to ENFA's. While more expressive, anything we can represent with an ENFA we can represent with a DFA that has no E transitions.

Epsilon Closure

Epsilon Closure of a state is simply the set of all states we can reach by following the transition function from the given state that are labeled . Generally speaking, a collection of objects is closed under some operation if applying that operation to members of the collection

returns an object still in the collection.

In the above example:

 $E*(q) = \{ q \}$

 $E*(r) = \{r, s\}$

let us define the extended transition function for an ENFA. For a

regular, NFA we said for the induction step:

Let

 $\Delta^{\wedge}(q,w) = \{p_1, p_2, \dots p_k\}$

 $\Delta(p_{i},a) = S_{i}$ for i=1,2,...k

Then $^{(q, wa)} = S_{1,S_{2...}} S_{k}$

For an -NFA, we change for $^{(q, wa)}$:

Union [Δ * (Each state in S₁, S₂, ... S_k)]

This includes the original set S₁,S₂... S_k as well as any states we can reach via . When coupled with the basis that $^{(q,)} = \Delta * (q)$ lets us inductively define an extended transition function for a ENFA.

Eliminating ETransitions

ETransitions are a convenience in some cases, but do not increase the power of the NFA. To eliminate them we can convert a ENFA into an equivalent DFA, which is quite similar to the steps we took for converting a normal NFA to a DFA, except we must now follow all ETransitions and add those to our set of states.

1. Compute E* for the current state, resulting in a set of states S.

2. Δ (S,a) is computed for all a in \sum by

a. Let $S = \{p_1, p_2, ..., p_k\}$

b. Compute $I=I \rightarrow k$ (pi,a) and call this set {r1, r2, r3... rm}. This set is achieved by following input a,

not by following any E transitions

c. Add the E transitions in by computing $(S,a) = I = I \rightarrow m E^*$ (Γ_1)

3. Make a state an accepting state if it includes any final states in the -NFA.

Note :The ϵ (epsilon) transition refers to a transition from one state to another without the reading of an input

symbol (ie without the tape containing the input string moving). Epsilon transitions can be inserted between

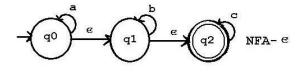
Δ	a	b	С	Е
q0	{q0}	Φ	Φ	{q1}
q1	Φ	{q2}	Φ	{q2}
q2	Φ	Φ	{q2}	Φ

any states. There is also a conversion algorithm from a NFA with epsilon transitions to a NFA without epsilon transitions.

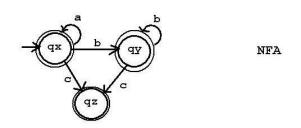
Consider the NFA-epsilon move machine $M = \{ Q, \Sigma,$

 Δ , q0, F}

Q = { q0, q1, q2 } \sum = { a, b, c } and E moves q0 = q0 F = { q2 }



regular expression a* b* c*



Note: add an arc from qz to qz labeled "c" to figure above.

The language accepted by the above NFA with epsilon moves is the set of strings over {a,b,c} including the null string and all strings with any number of a's followed by any number of b's followed by any number of c's.

Now convert the NFA with epsilon moves to a NFA $M = (Q', \sum, \Delta', q0', F')$ First determine the states of the new machine, Q' = the epsilon closure of the states in the NFA with epsilon moves. There will be the same number of states but the names can be constructed by writing the state name as the set of states in the epsilon closure. The epsilon closure is the initial state and all states that can be reached by one or more epsilon moves. Thus q0 in the NFA-epsilon becomes {q0,q1,q2} because the machine can move from q0 to q1 by an epsilon move, then check q1 and find that it can move from q1 to q2 by an epsilon move.

q1 in the NFA-epsilon becomes {q1,q2} because the machine can move from

q1 to q2 by an epsilon move.

q2 in the NFA-epsilon becomes $\{q2\}$ just to keep the notation the same. q2 can go nowhere except q2, that is what phi means, on an epsilon move. We do not show the epsilon transition of a state to itself here, but, beware, we will take into account the state to itself epsilon transition when converting NFA's to regular expressions.

The initial state of our new machine is $\{q0,q1,q2\}$ the epsilon closure of q0

The final state(s) of our new machine is the new state(s) that contain a state symbol that was a final state in the original machine.

The new machine accepts the same language as the old machine, thus same sigma.

So far we have for out new NFA $Q' = \{ \{q0,q1,q2\}, \{q1,q2\}, \{q2\} \}$ or renamed $\{ qx, qy, qz \}$ $\sum = \{ a, b, c \}$ $F' = \{ \{q0,q1,q2\}, \{q1,q2\}, \{q2\} \}$ or renamed $\{ qx, qy, qz \}$ $q0 = \{q0,q1,q2\}$ or renamed qx

inputs

Δ'	a	b	c
$qx or{q0,q1,q2}$			
qy or $\{q1,q2\}$			
$qz or{q2}$			

Now we fill in the transitions. Remember that a NFA has transition entries that are sets. Further, the names in the transition entry sets must be only the state names from Q'.

Very carefully consider each old machine transitions in the first row.

You can ignore any Φ entries and ignore the E column.

In the old machine $\Delta(q0,a)=q0$ thus in the new machine

 $\Delta'(\{q0,q1,q2\},a)=\{q0,q1,q2\}$ this is just because the new machine

accepts the same language as the old machine and must at least have the the same transitions for the new state names.

inputs

Δ'	a	b	c
$qx or{q0,q1,q2}$	$\{qx\} or \{\{q0,q1,q2\}\}$		
qy or $\{q1,q2\}$			
$qz or{q2}$			

No more entries go under input a in the first row because old $\Delta(q1,a)=\Phi$, $\Delta(q2,a)=\Phi$

Now consider the input b in the first row, $\Delta(q0,b)=\Phi$, $\Delta(q1,b)=\{q2\}$ and $\Delta(q2,b)=\Phi$. The reason we considered q0, q1 and q2 in the old machine was because out new state has symbols q0, q1 and q2 in the new state name from the epsilon closure. Since q1 is in {q0,q1,q2} and $\Delta(q1,b)=q1$ then $\Delta'(\{q0,q1,q2\},b)=\{q1,q2\}$. WHY {q1,q2} ?, because {q1,q2} is the new machines name for the old machines name q1. Just compare the zeroth column of Δ to Δ' . So we have

inputs

Δ'	a	b	c
$qx or{q0,q1,q2}$	$\{qx\} or \{\{q0,q1,q2\}\}$	$\{qy\} or \{\{q1,q2\}\}$	
qy or $\{q1,q2\}$			
$qz or{q2}$			

Now, because our new qx state has a symbol q2 in its name and $\Delta(q2,c)=q2$ is in the old machine, the new name for the old q2, which is qz or {q2} is put into the input c transition in row 1. Inputs

Δ'	a	b	c
$qx or{q0,q1,q2}$	$\{qx\} or\{\{q0,q1,q2\}\}$	$\{qy\} or \{\{q1,q2\}\}$	$\{qz\} or \{\{q2\}\}$
qy or $\{q1,q2\}$			
$qz or{q2}$			

Now, tediously, move on to row two,

You are considering all transitions in the old machine, delta, for all old machine state symbols in the name of the new machines states. Fine the old machine state that results from an input and translate the old machine state to the corresponding new machine state name and put the new machine state name in the set in delta'. Below are the "long new state names" and the renamed state names in delta'.

Inputs

Δ'	a	b	c
$qx or{q0,q1,q2}$	$\{qx\} or \{\{q0,q1,q2\}\}$	$\{qy\} or \{\{q1,q2\}\}$	$\{qz\} or \{\{q2\}\}$
qy or $\{q1,q2\}$	Φ	$\{qy\} or \{\{q1,q2\}\}$	$\{qz\} or \{\{q2\}\}$
$qz or{q2}$	Φ	Φ	$\{qz\} or \{\{q2\}\}$

inputs				
Δ'	a	b	c	\
qx	$\{qx\}$	$\{qy\}$	$\{qz\}$	∖ → Q′
qy	Φ	$\{qy\}$	$\{qz\}$	/
qz	Φ	Φ	$\{qz\}$	/

The figure above labeled NFA shows this state transition table.

It seems rather trivial to add the column for epsilon transitions, but we will make good use of this in converting regular expressions to machines. regular-expression -> NFA-epsilon -> NFA -> DFA.

2.3 :Regular expression

Definition: A regular expression is recursively defined as follows.

- 1. Φ is a regular expression denoting an empty language.
- 2. E-(epsilon) is a regular expression indicates the language containing an empty string.
- 3. a is a regular expression which indicates the language containing only $\{a\}$
- 4. If R is a regular expression denoting the language L_R and S is a regular expression denoting the language L_S , then
 - a. R+S is a regular expression corresponding to the language L_RUL_S .
 - b. R.S is a regular expression corresponding to the language L_{R} .
 - c. R^* is a regular expression corresponding to the language L_R^* .
- 5. The expressions obtained by applying any of the rules from 1-4 are regular expressions.

(a+b)*Set of strings of a''s and b''s of any length including the NULL string.(a+b)*abbSet of strings of a''s and b''s ending with the string abbab(a+b)*Set of strings of a''s and b''s starting with the string ab.(a+b)*aa(a+b)Set of strings of a''s and b''s having a sub string aa.a*b*c*Set of string consisting of any number of a''s(may be empty string also) followed by any number of b''s(may include empty string) followed by any number of c''s(may include empty string).a+b+c+Set of string consisting of at least one ,a''	Regular expressions	Meaning
including the NULL string.(a+b)*abbSet of strings of a''s and b''s ending with the string abbab(a+b)*Set of strings of a''s and b''s starting with the string ab.(a+b)*aa(a+b)Set of strings of a''s and b''s having a sub string aa.a*b*c*Set of string consisting of any number of 	^	Cat of strings of star and his of sure longth
string abbab(a+b)*Set of strings of a''s and b''s starting with the string ab.(a+b)*aa(a+b)Set of strings of a''s and b''s having a sub string aa.a*b*c*Set of string consisting of any number of a''s(may be empty string also) followed by any number of b''s(may include empty string) followed by any number of c''s(may include empty string).a+b+c+Set of string consisting of at least one ,a''	(a+o)*	e
string ab.(a+b)*aa(a+b)Set of strings of a''s and b''s having a sub string aa.a*b*c*Set of string consisting of any number of a''s(may be empty string also) followed by any number of b''s(may include empty string) followed by any number of c''s(may include empty string).a*b+c+Set of string consisting of at least one "a"	(a+b)*abb	e e
* aa. a*b*c* Set of string consisting of any number of a"s(may be empty string also) followed by any number of b"s(may include empty string) followed by any number of c"s(may include empty string). a*b*c* Set of string consisting of at least one "a"	ab(a+b)*	0
aa.a*b*c*Set of string consisting of any number of a"s(may be empty string also) followed by any number of b"s(may include empty string) followed by any number of c"s(may include empty string).a*b*c*Set of string consisting of at least one "a"	(a+b)*aa(a+b)	Set of strings of a"s and b"s having a sub string
a"s(may be empty string also) followed by any number of b"s(may include empty string) followed by any number of c"s(may include empty string).a*b*c*Set of string consisting of at least one "a"	*	aa.
set of string consisting of at reast one ,,a	a*b*c*	a"s(may be empty string also) followed by any number of b"s(may include empty string) followed by any number of c"s(may include
followed by string consisting of at least one "b"	$a^+b^+c^+$	e e

The table 3.1 shows some examples of regular expressions and the language corresponding to these regular expressions.

	followed by string consisting of at least one "c".		
aa*bb*cc*	Set of string consisting of at least one "a"		
	followed by string consisting of at least one "b"		
	followed by string consisting of at least one "c".		
(a+b)* (a +	Set of strings of a's and b's ending with either a		
bb)	or <i>bb</i>		
(aa)*(bb)*b	Set of strings consisting of even number of a"s		
	followed by odd number of b"s		
(0+1)*000	Set of strings of 0"s and 1"s ending with three		
	consecutive zeros(or ending with 000)		
(11)*	Set consisting of even number of 1"s		

Table 3.1 Meaning of regular expressions

Obtain a regular expression to accept a language consisting of strings of a"s and b"s of even length.

String of a"s and b"s of even length can be obtained by the combination of the strings aa, ab, ba and bb. The language may even consist of an empty string denoted by E. So, the regular expression can be of the form

$$(aa + ab + ba + bb)^*$$

The * closure includes the empty string.

Note: This regular expression can also be represented using set notation as

 $L(R) = \{(aa + ab + ba + bb)^n | n \ge 0\}$

Obtain a regular expression to accept a language consisting of strings of a"s and b"s of odd length.

String of a''s and b''s of odd length can be obtained by the combination of the strings aa, ab, ba and bb followed by either a or b. So, the regular expression can be of the form

$$(aa + ab + ba + bb)$$
* $(a+b)$

String of a s and b s of odd length can also be obtained by the combination of the strings aa, ab, ba and bb preceded by either a or b. So, the regular expression can also be represented as

$$(a+b)(aa+ab+ba+bb)*$$

Note: Even though these two expression are seems to be different, the language corresponding to those two expression is same. So, a variety of regular expressions can be obtained for a language and all are equivalent.

2.4 :finite automata and regular expressions

Obtain NFA from the regular expression

Theorem: Let R be a regular expression. Then there exists a finite automaton $M = (Q, \sum, \Delta, q_0, A)$ which accepts L(R).

Proof: By definition, Φ , E and *a* are regular expressions. So, the corresponding machines to recognize these expressions are shown in figure 3.1.a, 3.1.b and 3.1.c respectively.

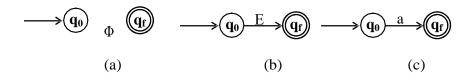
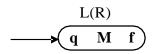


Fig 3.1 NFAs to accept Φ , E and a

The schematic representation of a regular expression R to accept the language L(R) is shown in figure 3.2. where q is the start state and f is the final state of machine M.





In the definition of a regular expression it is clear that if R and S are regular expression, then R+S and R.S and R* are regular expressions which clearly uses three operators ,,+", ,,-,, and ,,.". Let us take each case separately and construct equivalent machine. Let $M_1 = (Q_1, \sum_1, \Delta_1, q_1, f_1)$ be a machine which accepts the language $L(R_1)$ corresponding to the regular expression R₁. Let $M_2 = (Q_2, \sum_2, \Delta_2, q_2, f_2)$ be a machine which accepts the language $L(R_2)$ corresponding to the regular expression R₂.

Case 1: $R = R_1 + R_2$. We can construct an NFA which accepts either $L(R_1)$ or $L(R_2)$ which can be represented as $L(R_1 + R_2)$ as shown in figure 3.3.

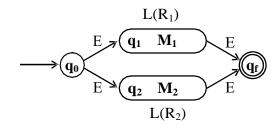


Fig. 3.3 To accept the language L(R1 + R2)

It is clear from figure 3.3 that the machine can either accept $L(R_1)$ or $L(R_2)$. Here, q_0 is the start state of the combined machine and q_f is the final state of combined machine M.

Case 2: $R = R_1 \cdot R_2$. We can construct an NFA which accepts $L(R_1)$ followed by $L(R_2)$ which can be represented as $L(R_1 \cdot R_2)$ as shown in figure 3.4.

$$\longrightarrow \underbrace{\begin{array}{c} L(R_1) \\ \mathbf{q}_1 & \mathbf{M}_1 \end{array}}_{L(R_2)} \underbrace{\begin{array}{c} L(R_2) \\ \mathbf{q}_2 & \mathbf{M}_2 \end{array}}_{L(R_2)}$$

Fig. 3.4To accept the language L(R1 . R2)

It is clear from figure 3.4 that the machine after accepting $L(R_1)$ moves from state q_1 to f_1 . Since there is a E-transition, without any input there will be a transition from state f_1 to state q_2 . In state q_2 , upon accepting $L(R_2)$, the machine moves to f_2 which is the final state. Thus, q_1 which is the start state of machine M_1 becomes the start state of the combined machine M and f_2 which is the final state of machine M_2 , becomes the final state of machine M and accepts the language $L(R_1,R_2)$.

Case 3: $R = (R_1)^*$. We can construct an NFA which accepts either $L(R_1)^*$) as shown in figure 3.5.a. It can also be represented as shown in figure 3.5.b.

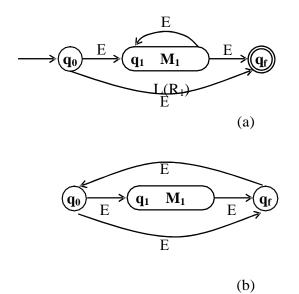


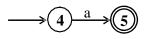
Fig. 3.5 To accept the language L(R1)^{*}

It is clear from figure 3.5 that the machine can either accept E or any number of $L(R_1)$ s thus accepting the language $L(R_1)^*$. Here, q_0 is the start state q_f is the final state.

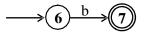
Obtain an NFA which accepts strings of a"s and b"s starting with the string ab.

The regular expression corresponding to this language is $ab(a+b)^*$.

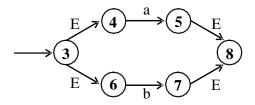
Step 1: The machine to accept "a" is shown below.



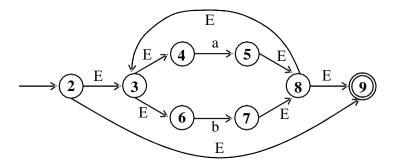
Step 2: The machine to accept "b" is shown below.



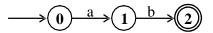
Step 3: The machine to accept (a + b) is shown below.



Step 4: The machine to accept $(a+b)^*$ is shown below.



Step 5: The machine to accept ab is shown below.



Step 6: The machine to accept $ab(a+b)^*$ is shown below.

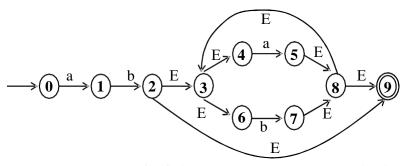


Fig. 3.6 To accept the language L(ab(a+b)*)

Obtain the regular expression from FA

Theorem: Let $M = (Q, \Sigma, \Delta, q_0, A)$ be an FA recognizing the language L. Then there exists an equivalent regular expression R for the regular language L such that L = L(R).

The general procedure to obtain a regular expression from FA is shown below. Consider the generalized graph




Fig. 3.9 Generalized transition graph

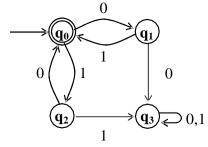
where r_1 , r_2 , r_3 and r_4 are the regular expressions and correspond to the labels for the edges. The regular expression for this can take the form:

$$\mathbf{r} = \mathbf{r}_{1}^{*} \mathbf{r}_{2} \left(\mathbf{r}_{4} + \mathbf{r}_{3} \mathbf{r}_{1}^{*} \mathbf{r}_{2} \right)^{*}$$
(3.1)

Note:

- 1. Any graph can be reduced to the graph shown in figure 3.9. Then substitute the regular expressions appropriately in the equation 3.1 and obtain the final regular expression.
- 2. If r_3 is not there in figure 3.9, the regular expression can be of the form $r = r_1^* r_2 r_4^*$ (3.2)
- 3. If q_0 and q_1 are the final states then the regular expression can be of the form $r = r_1^* + r_1^* r_2 r_4^*$ (3.3)

Obtain a regular expression for the FA shown below:

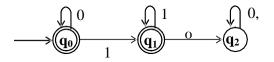


The figure can be reduced as shown below:

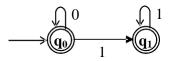
It is clear from this figure that the machine accepts strings of 01"s and 10"s of any length and the regular expression can be of the form

$$(01+10)^*$$

What is the language accepted by the following FA



Since, state q_2 is the dead state, it can be removed and the following FA is obtained.



The state q_0 is the final state and at this point it can accept any number of 0"s which can be represented using notation as

 0^{*}

 q_1 is also the final state. So, to reach q_1 one can input any number of 0"s followed by 1 and followed by any number of 1"s and can be represented as

 $0^{*}11^{*}$

So, the final regular expression is obtained by adding 0^* and 0^*11^* . So, the regular expression is

$$R.E = 0^* + 0^* 11^*$$

= 0^{*} (\epsilon + 11^{*})
= 0^{*} (\epsilon + 1⁺)
= 0^{*} (1^{*}) = 0^{*}1

It is clear from the regular expression that language consists of any number of 0"s (possibly E) followed by any number of 1"s(possibly E).

2.5: Applications of Regular Expressions

Pattern Matching refers to a set of objects with some common properties. We can match an identifier or a decimal number or we can search for a string in the text.

An application of regular expression in UNIX editor ed.

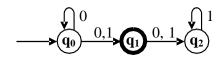
In UNIX operating system, we can use the editor *ed* to search for a specific pattern in the text. For example, if the command specified is

/acb*c/

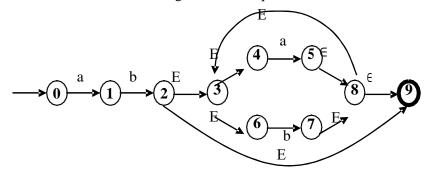
then the editor searches for a string which starts with ac followed by zero or more b"s and followed by the symbol c. Note that the editor ed accepts the regular expression and searches for that particular pattern in the text. As the input can vary dynamically, it is challenging to write programs for string patters of these kinds.

Unit- 2: Recommended Questions:

- 1. Obtain an NFA to accept the following language $L = \{w \mid w \in abab^n \text{ or } aba^n \text{ where } n \ge 0\}$
- 2. Convert the following NFA into an equivalent DFA.



3. Convert the following NFA to its equivalent DFA.



- 4. P.T. Let R be a regular expression. Then there exists a finite automaton $M = (Q, \sum, \Delta, q_0, A)$ which accepts L(R).
- 5. Obtain an NFA which accepts strings of a's and b's starting with the string ab.
- 6. Define grammar? Explain Chomsky Hierarchy? Give an example
- 7. (a) Obtain grammar to generate string consisting of any number of a"s and b"s with at least one b.
 - Obtain a grammar to generate the following language: L ={WW^R where W∈ {a, b}*}
- 8. (a) Obtain a grammar to generate the following language: L = { $0^m 1^m 2^n | m \ge 1$ and $n \ge 0$ }
 - Obtain a grammar to generate the set of all strings with no more than three a"s when Σ = {a, b}
- 9. Obtain a grammar to generate the following language:

(i) $L = \{ w | n_a(w) > n_b(w) \}$

(ii)
$$L = \{ a^n b^m c^k | n+2m = k \text{ for } n \ge 0, m \ge 0 \}$$

- 10. Define derivation, types of derivation, Derivation tree & ambiguous grammar. Give example for each.
- 11. Is the following grammar ambiguous?
 - $S \rightarrow aB \mid bA$
 - $A \rightarrow aS \mid bAA \mid a$
 - $B \rightarrow bS | aBB | b$
- 12. Define PDA. Obtain PDA to accept the language $L = \{a^n b^n | n \ge 1\}$ by a final state.
- 13. write a short note on application of context free grammar.

UNIT 3: PROPERTIES OF REGULAR LANGUAGES

- 3.1 Regular languages
- 3.2 proving languages not to be regular languages
- 3.3 closure properties of regular languages
- 3.4 decision properties of regular languages
- 3.5 equivalence and minimization of automata

3.1 : Regular languages

In theoretical computer science and formal language theory, a **regular language** is a formal language that can be expressed using a regular expression. Note that the "regular expression" features provided with many programming languages are augmented with features that make them capable of recognizing languages that can not be expressed by the formal regular expressions (*as formally defined below*).

In the Chomsky hierarchy, regular languages are defined to be the languages that are generated by Type-3 grammars (regular grammars). Regular languages are very useful in input parsing and programming language design.

Formal definition

The collection of regular languages over an alphabet Σ is defined recursively as follows:

- The empty language \emptyset is a regular language.
- For each $a \diamondsuit \Sigma$ (*a* belongs to Σ), the singleton language $\{a\}$ is a regular language.
- If A and B are regular languages, then $A \diamondsuit B$ (union), $A \cdot B$ (concatenation), and A^* (Kleene star) are regular languages.
- No other languages over Σ are regular.

See regular expression for its syntax and semantics. Note that the above cases are in effect the defining rules of regular expression

Examples

All finite languages are regular; in particular the <u>empty string</u> language $\{\varepsilon\} = \emptyset^*$ is regular. Other typical examples include the language consisting of all strings over the alphabet $\{a, b\}$ which contain an even number of *a*s, or the language consisting of all strings of the form: several *a*s followed by several *b*s.

A simple example of a language that is not regular is the set of strings $\{a^{n}b^{n} \mid n \geq 0\}$. Intuitively, it cannot be recognized with a finite automaton, since a finite automaton has finite memory and it cannot remember the exact number of a's. Techniques to prove this fact rigorously are given below.

proving languages not to be regular languages

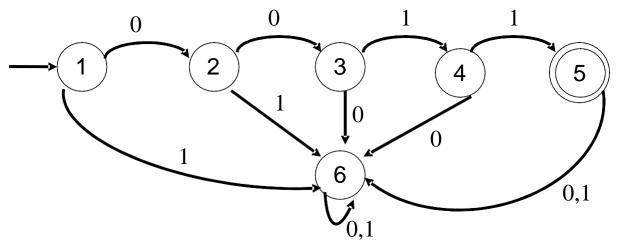
- Pumping Lemma Used to prove certain languages like $L = \{0^n 1^n | n \ge 1\}$ are not regular.
- Closure properties of regular languages Used to build recognizers for languages that are constructed from other languages by certain operations.
 Ex. Automata for intersection of two regular languages

- Decision properties of regular languages
 - Used to find whether two automata define the same language
 - Used to minimize the states of DFA eg. Design of switching circuits.

Pumping Lemma for regular languages (Explanation)

Let $L = \{0^n 1^n | n \ge 1\}$

There is no regular expression to define L. 00*11* is not the regular expression defining L. Let L= $\{0^21^2\}$



State 6 is a trap state, state 3 remembers that two 0"s have come and from there state 5 remembers that two 1"s are accepted.

This implies DFA has no memory to remember arbitrary ",n". In other words if we have to remember n, which varies from 1 to $\infty \square \square$ we have to have infinite states, which is not possible with a finite state machine, which has finite number of states.

Pumping Lemma (PL) for Regular Languages

Theorem:

Let L be a regular language. Then there exists a constant ",n" (which depends on L) such that for every string w in L such that $|w| \ge n$, we can break w into three strings, w=xyz, such that:

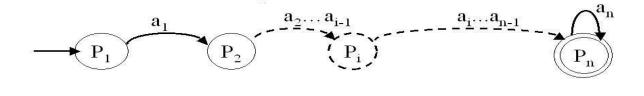
1. |y| > 0

2. $|xy| \le n$

3. For all $k \ge 0$, the string $xy^k z$ is also in L.

PROOF:

Let L be regular defined by an FA having ,,n" states. Let $w = a_1, a_2, a_3$ a_n and is in L. $|w| = n \ge n$. Let the start state be P₁. Let w = xyz where $x = a_1, a_2, a_3$ ----- a_{n-1} , $y = a_n$ and z = E.



$$\begin{array}{c} \delta(P_1,a_1)=P_2\\ \delta(P_2,a_2)=P_3\\ \vdots\\ \delta(P_n,a_n)=P_{n+1}\end{array} \end{array} \begin{array}{c} \text{But there are only n states. => there}\\ \text{must be a loop. Let there be a loop in}\\ P_n \text{ State.}\\ \text{Let } x=a_1,\ldots,a_{n-1}\\ y=a_n\\ z=\epsilon \end{array}$$

Therefore $xy^{k}z = a_{1}$ ------ a_{n-1} $(a_{n})^{k}$ E

k=0 a_1 ----- a_{n-1} is accepted

k=1 a_1 ----- a_n is accepted

 $k{=}2 \quad a_1{-}{-}{-}{-}a_{n+1} \text{ is accepted} \\$

k=10 a_1 ----- a_{n+9} is accepted and so on.

<u>Uses of Pumping Lemma</u>: - This is to be used to show that, certain languages are not regular. It should never be used to show that some language is regular. If you want to show that language is regular, write separate expression, DFA or NFA.

General Method of proof: -

- (i) Select w such that $|w| \ge n$
- (ii) Select y such that $|y| \ge 1$
- (iii) Select x such that $|xy| \le n$
- (iv) Assign remaining string to z
- (v) Select k suitably to show that, resulting string is not in L.

Example 1.

To prove that $L=\{w|w \in a^n b^n$, where $n \ge 1\}$ is not regular

Proof:

Let L be regular. Let n is the constant (PL Definition). Consider a word w in L. Let $w = a^n b^n$, such that |w|=2n. Since 2n > n and L is regular it must satisfy PL.

Consider w= aa----abb-----b $| \leftarrow xy \rightarrow | \leftarrow z \rightarrow |$

> xy contain only a"s. (Because $|xy| \le n$). Let |y|=l, where l > 0 (Because |y| > 0).

Then, the break up of x. y and z can be as follows

$$\mathbf{w} = \mathbf{a}^{\mathbf{n}\cdot\mathbf{l}} \quad \mathbf{a}^{\mathbf{l}} \quad \mathbf{b}^{\mathbf{p}}$$

from the definition of PL , w=xy^kz, where k=0,1,2, ----- ∞ , should belong to L.

That is $a^{n-1} (a^{l})^k b^n \in L$, for all k=0,1,2,---- ∞

Put k=0. we get $a^{n-1} b^n \notin L$.

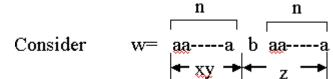
Contradiction. Hence the Language is not regular.

Example 2.

To prove that L={w|w is a palindrome on $\{a,b\}^*$ } is not regular. i.e., L={aabaa, aba, abbbba,...}

Proof:

Let L be regular. Let n is the constant (PL Definition). Consider a word w in L. Let $w = a^n ba^{n}$, such that |w|=2n+1. Since 2n+1 > n and L is regular it must satisfy PL.



xy contain only a"s. (Because $|xy| \le n$). Let |y|=1, where 1 > 0 (Because |y| > 0).

That is, the break up of x. y and z can be as follows

 $\mathbf{x} \quad \mathbf{y} \quad \mathbf{z}$ $\mathbf{w} = \mathbf{a}^{n-1} \quad \mathbf{a}^1 \quad \mathbf{b} \mathbf{a}^n$

from **the definition** of PL w=xy^kz, where k=0,1,2,----- ∞ , should belong to L. That is $a^{n-1}(a^l)^k ba^n \in L$, for all k=0,1,2, ----- ∞ . Put k=0. we get $a^{n-1}b a^{n} \notin L$, because, it is not a palindrome. Contradiction, hence the language is not regular

Example 3.

To prove that L={ all strings of 1"s whose length is prime} is not regular. i.e., L={ 1^2 , 1^3 , 1^5 , 1^7 , 1^{11} ,----}

Proof: Let L be regular. Let $w = 1^p$ where p is prime and |p| = n + 2

```
Let y = m.

by PL xy^k z \in L

|xy^k z| = |xz| + |y^k| Let k = p-m

= (p-m) + m (p-m)

= (p-m) (1+m) ------ this can not be prime

if p-m \ge 2 or 1+m \ge 2

1. (1+m) \ge 2 because m \ge 1

2. Limiting case p=n+2

(p-m) \ge 2 since m \le n
```

Example 4.

To prove that L={ 0^{i2} | i is integer and i >0} is not regular. i.e., L={ 0^{2} , 0^{4} , 0^{9} , 0^{16} , 0^{25} ,----}

Proof: Let L be regular. Let $w = 0^{n^2}$ where $|w| = n^2 \ge n$

by PL $xy^k z \in L$, for all k = 0, 1, ---

Select k = 2

$$|xy^{2}z| = |xyz| + |y|$$

= n² + Min 1 and Max n

Therefore $n^2 < \mid xy^2z \mid \leq n^2 + n$

is $n^2 < |xy^2z| < n^2 + n + 1 + n$ $n^2 < |xy^2z| < (n + 1)^2$

```
adding 1 + n ( Note that less than or equal to replaced by less than sign)
```

Say n = 5 this implies that string can have length > 25 and < 36 which is not of the form 0^{i2} .

a) Show that following languages are not regular

3.3 : closure properties of regular languages

1. The union of two regular languages is regular.

- 2. The intersection of two regular languages is regular.
- 3. The complement of a regular language is regular.
- 4. The difference of two regular languages is regular.
- 5. The reversal of a regular language is regular.
- 6. The closure (star) of a regular language is regular.
- 7. The concatenation of regular languages is regular.
- 8. A homomorphism (substitution of strings for symbols) of a regular language is regular.
- 9. The inverse homomorphism of a regular language is regular

Closure under Union

Theorem: If L and M are regular languages, then so is L U M.

Ex1.

```
L1={a,a^3,a^5, \dots}
L2={a^2,a^4,a^6, \dots}
L1U L2 = {a,a^2,a^3,a^4,\dots}
RE=a(a)*
```

Ex2.

L1={ab,
$$a^2 b^2$$
, $a^3 b^3$, $a^4 b^4$, ---- }
L2={ab, $a^3 b^3$, $a^5 b^5$, ----- }
L1U L2 = {ab, $a^2 b^2$, $a^3 b^3$, $a^4 b^4$, $a^5 b^5$ ---- }
RE=ab(ab)*

Closure Under Complementation

Theorem : If L is a regular language over alphabet S, then $L = \Sigma^* - L$ is also a regular language.

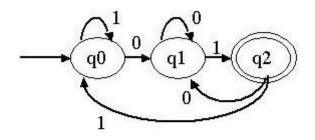
L1={
$$a,a^3,a^5,---$$
}
 Σ^* -L1={ $e,a^2,a^4,a^6,----$ }
RE=(aa)*

Ex2.

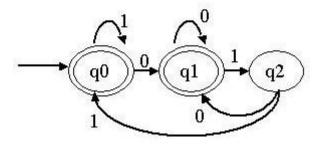
Dept of CSE,SJBIT

Consider a DFA, A that accepts all and only the strings of 0"s and 1"s that end in 01. That is $L(A) = (0+1)^*01$. The complement of L(A) is therefore all string of 0"s and 1"s that do not end in 01

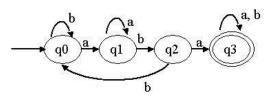
L(A)=(0+1)*01



$$L(A) = \{0,1\}^* - L(A)$$

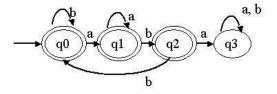


L(A)=(a+b)*aba (a+b)*



 $\overline{L(A)} = \{a,b,c\}^* - L(A)$

Dept of CSE,SJBIT



Theorem: - If L is a regular language over alphabet Σ , then, $\overline{L} = \Sigma^*$ - L is also a regular language

<u>Proof</u>: - Let L =L(A) for some DFA. A=(Q, Σ , Δ , q₀, F). Then L = L(B), where B is the DFA (Q, Σ , Δ , q₀, Q-F). That is, B is exactly like A, but the accepting states of A have become non-accepting states of B, and vice versa, then w is in L(B) if and only if Δ^{\wedge} (q₀, w) is in Q-F, which occurs if and only if w is not in L(A).

Closure Under Intersection

Theorem : If L and M are regular languages, then so is $L \cap M$. Ex1.

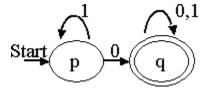
L1={ $a,a^2,a^3,a^4,a^5,a^6, \dots$ } L2={ a^2,a^4,a^6,\dots } L1L2 = { a^2,a^4,a^6,\dots } RE=aa(aa)*

Ex2

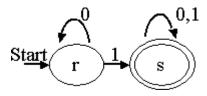
L1={
$$ab,a^{3}b^{3},a^{5}b^{5},a^{7}b^{7} \cdots$$
}
L2={ $a^{2}b^{2}, a^{4}b^{4}, a^{6}b^{6},\dots$ }
L1∩L2 = Φ
RE= Φ

Ex3.

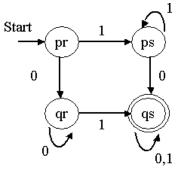
Consider a DFA that accepts all those strings that have a 0.



Consider a DFA that accepts all those strings that have a 1.



The product of above two automata is given below.

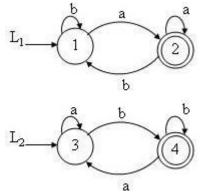


This automaton accepts the intersection of the first two languages: Those languages that have both a 0 and a 1. Then pr represents only the initial condition, in which we have

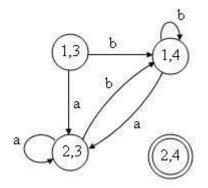
seen neither 0 nor 1. Then state qr means that we have seen only once 0"s, while state ps represents the condition that we have seen only 1"s. The accepting state qs represents the condition where we have seen both 0"s and 1"s.

Ex 4 (on intersection)

Write a DFA to accept the intersection of L1=(a+b)*a and L2=(a+b)*b that is for L1 \cap L2.

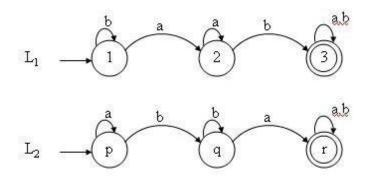


DFA for $L1 \cap L2 = \Phi$ (as no string has reached to final state (2,4))

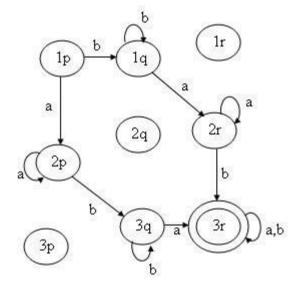


Ex5 (on intersection)

Find the DFA to accept the intersection of L1=(a+b)*ab (a+b)* and L2=(a+b)*ba (a+b)* that is for L1 \cap L2



DFA for L1 \cap L2



Closure Under Difference

Theorem : If L and M are regular languages, then so is L - M.

Ex.

L1={
$$a,a^{3},a^{5},a^{7},\dots$$
}
L2={ a^{2},a^{4},a^{6},\dots }
L1-L2 = { $a,a^{3},a^{5},a^{7}\dots$ }
RE=a(a)*

Reversal

Theorem : If L is a regular language, so is L^{R}

Ex.

L=
$$\{001, 10, 111, 01\}$$

L^R= $\{100, 01, 111, 10\}$

To prove that regular languages are closed under reversal.

Let L = {001, 10, 111}, be a language over $\Sigma = \{0,1\}$. L^R is a language consisting of the reversals of the strings of L. That is L^R = {100,01,111}.

If L is regular we can show that L^{R} is also regular.

Proof.

As L is regular it can be defined by an FA, $M = (Q, \Sigma, \Delta, q_0, F)$, having only one final state. If there are more than one final states, we can use \in - transitions from the final states going to a common final state.

Let FA, $M^{R} = (Q^{R}, \Sigma^{R}, \Lambda^{R}, q_{0}{}^{R}, F^{R})$ defines the language L^{R} ,

Where $Q^{R} = Q$, $\Sigma^{R} = \Sigma$, $q_{0}^{R} = F$, $F^{R} = q_{0}$, and Δ^{R} (p,a)-> q, iff Δ (q,a) -> p

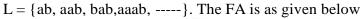
Since M^R is derivable from M, L^R is also regular.

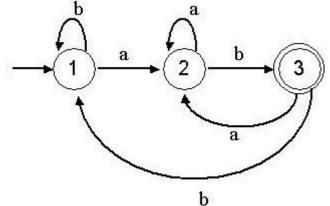
The proof implies the following method

- 1. Reverse all the transitions.
- 2. Swap initial and final states.
- 3. Create a new start state p0 with transition on \in to all the accepting states of original DFA

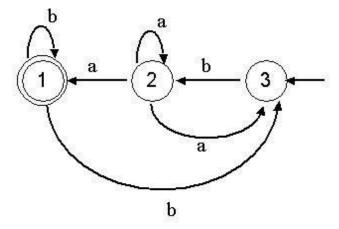
Example

Let $r=(a+b)^*$ ab define a language L. That is





The FA for L^{R} can be derived from FA for L by swapping initial and final states and changing the direction of each edge. It is shown in the following figure.



Homomorphism

A string homomorphism is a function on strings that works by substituting a particular string for each symbol.

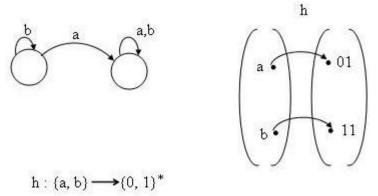
Theorem : If L is a regular language over alphabet Σ , and h is a homomorphism on Σ , then h (L) is also regular.

Ex.

The function h defined by h(0)=ab h(1)=c is a homomorphism.

h applied to the string 00110 is ababccab

L1= (a+b)* a (a+b)*



$$\begin{array}{cccc} h: \{a, b\} & & & \\ Ex. & & & Ex. & & \\ h_1(a) = 01 & h_2(a) = 101 & & & \\ h_1(b) = 11 & & & & \\ h_2(b) = 010 & & & & \\ h_3(a) = 101 \end{array}$$

Resulting :

h1(L) = (01 + 11)* 01 (01 + 11)*h2(L) = (101 + 010)* 101 (101 + 010)* $h_3(L) = (01 + 101)^* 01 (01 + 101)^*$

Inverse Homomorphism

Theorem : If h is a homomorphism from alphabet S to alphabet T, and L is a regular language over T, then $h^{-1}(L)$ is also a regular language.

= 01

Ex.Let L be the language of regular expression $(00+1)^*$. Let h be the homomorphism defined by h(a)=01 and h(b)=10. Then $h^{-1}(L)$ is the language of regular expression $(ba)^*$.

3.4: decision properties of regular languages

- 1. is the language described empty?
- 2. Is a particular string w in the described language?
- 3. Do two descriptions of a language actually describe the same language?

This question is often called "equivalence" of languages.

Converting Among Representations

Converting NFA's to DFA's

Time taken for either an NFA or -NFA to DFA can be exponential in the number of states of the NFA. Computing E-Closure of n states takes $O(n^3)$ time. Computation of DFA takes $O(n^3)$ time where number of states of DFA can be 2^n . The running time of NFA to DFA conversion including E transition is $O(n^3 2^n)$. Therefore the bound on the running time is $O(n^3s)$ where s is the number of states the DFA actually has.

DFA to NFA Conversion

Conversion takes O(n) time for an n state DFA.

Automaton to Regular Expression Conversion

For DFA where n is the number of states, conversion takes $O(n^34^n)$ by substitution method and by state elimination method conversion takes $O(n^3)$ time. If we convert an NFA to DFA and then convert the DFA to a regular expression it takes the time $O(n^34^n 2^n)$

Regular Expression to Automaton Conversion

Regular expression to E-NFA takes linear time – O(n) on a regular expression of length n. Conversion from E-NFA to NFA takes $O(n^3)$ time.

Testing Emptiness of Regular Languages

Suppose R is regular expression, then

1. R = R1 + R2. Then L(R) is empty if and only if both L(R1) and L(R2) are ty.

empty.

- 2. R = R1R2. Then L(R) is empty if and only if either L(R1) or L(R2) is empty.
- 3. R=R1* Then L(R) is not empty. It always includes at least E
- 4.R=(R1) Then L(R) is empty if and only if L(R1) is empty since they are the same language.

Testing Emptiness of Regular Languages

Suppose R is regular expression, then

1. R = R1 + R2. Then L(R) is empty if and only if both L(R1) and L(R2) are empty.

2. R = R1R2. Then L(R) is empty if and only if either L(R1) or L(R2) is empty.

- 3. $R=(R1)^*$ Then L(R) is not empty. It always includes at least E
- 4.R=(R1) Then L(R) is empty if and only if L(R1) is empty since they are the same language.

Testing Membership in a Regular Language

Given a string w and a Regular Language L, is w in L.

If L is represented by a DFA, simulate the DFA processing the string of input symbol w, beginning in start state. If DFA ends in accepting state the answer is "Yes", else it is "no". This test takes O(n) time

If the representation is NFA, if w is of length n, NFA has s states, running time of this algorithm is $O(ns^2)$

If the representation is E - NFA, E - closure has to be computed, then processing of each input symbol , a , has 2 stages, each of which requires $O(s^2)$ time.

If the representation of L is a Regular Expression of size s, we can convert to an E -NFA with almost 2s states, in O(s) time. Simulation of the above takes $O(ns^2)$ time on an input w of length n

3.5 :Minimization of Automata (Method 1)

Let p and q are two states in DFA. Our goal is to understand when p and q $(p \neq q)$ can be replaced by a single state.

Two states p and q are said to be distinguishable, if there is at least one string, w, such that one of $\Delta^{\wedge}(p,w)$ and $\Delta^{\wedge}(q,w)$ is accepting and the other is not accepting.

Algorithm 1:

List all unordered pair of states (p,q) for which $p \neq q$. Make a sequence of passes through these pairs. On first pass, mark each pair of which exactly one element is in F. On each subsequent pass, mark any pair (r,s) if there is an $a \in \sum$ for which Δ (r,a) = p, Δ (s,a) = q, and (p,q) is already marked. After a pass in which no new pairs are marked, stop. The marked pair (p,q) are distinguishable.

Examples:

1. Let L = { \in , a², a⁴, a⁶,} be a regular language over $\sum = \{a,b\}$. The FA is shown in Fig 1.

Fig 2. gives the list of all unordered pairs of states (p,q) with $p \neq q$.

The boxes (1,2) and (2,3) are marked in the first pass according to the algorithm 1.

In pass 2 no boxes are marked because, $\Delta(1,a) \rightarrow \Phi$ and $\Delta(3,a) \rightarrow 2$. That is $(1,3) \stackrel{a}{\rightarrow} (\Phi,2)$,

where Φ and 3 are non final states.

 $(1,b) \rightarrow \Phi$ and $(3,b) \rightarrow \Phi$. That is $(1,3) \xrightarrow{b} (\Phi,\Phi)$, where Φ is a non-final state. This implies that (1,3) are equivalent and can replaced by a single state A.

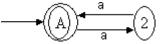
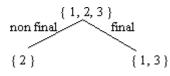


Fig 3. Minimal Automata corresponding to FA in Fig 1

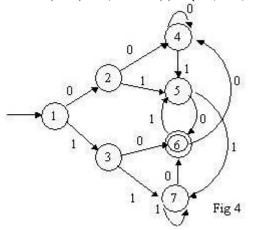
Minimization of Automata (Method 2)



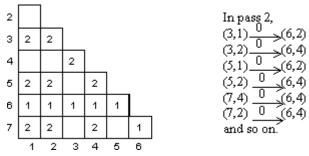
Consider set $\{1,3\}$. $(1,3) \xrightarrow{a} (2,2)$ and $(1,3) \xrightarrow{b} (\Phi,\Phi)$. This implies state 1 and 3 are equivalent and can not be divided further. This gives us two states 2,A. The resultant FA is shown is Fig 3.

Example 2. (Method1):

Let r = (0+1)*10, then $L(r) = \{10,010,00010,110, \dots\}$. The FA is given below

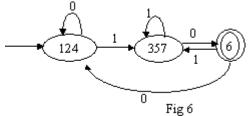


Following fig shows all unordered pairs (p,q) with $p \neq q$



The pairs marked 1 are those of which exactly one element is in F; They are marked on pass 1. The pairs marked 2 are those marked on the second pass. For example (5,2) is one of these, since $(5,2) \rightarrow (6,4)$, and the pair (6,4) was marked on pass 1.


From this we can make out that 1, 2, and 4 can be replaced by a single state 124 and states 3, 5, and 7 can be replaced by the single state 357. The resultant minimal FA is shown in Fig. 6



The transitions of fig 4 are mapped to fig 6 as shown below Original DFA Minimal DFA

$$3 \xrightarrow{0} 6 \qquad 357 \xrightarrow{0} 6$$

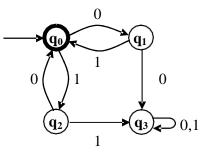
and so on.



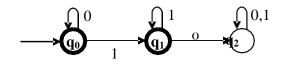
(2,3) $\xrightarrow{0}$ (4,6) this implies that 2 and 3 belongs to different group hence they are split in level 2. similarly it can be easily shown for the pairs (4,5) (1,7) and (2,5) and so on.

Unit 3: Recommended questions

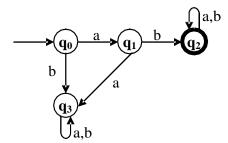
- 1. Let $M = (Q, \sum, \Delta, q_0, A)$ be an FA recognizing the language L. Then there exists an equivalent regular expression R for the regular language L such that L = L(R).
- 2. Obtain a regular expression for the FA shown below:



3. What is the language accepted by the following FA



- 4. Write short note on Applications of Regular Expressions
- 5. Obtain a DFA to accept strings of a"s and b"s starting with the string ab



- 6. Prove pumping lemma?
- prove that L={w|w is a palindrome on {a,b}*} is not regular. i.e., L={aabaa, aba, abbbba,...}
- 8. prove that L={ all strings of 1st s whose length is prime} is not regular. i.e., L={ 1^2 , 1^3 , 1^5 , 1^7 , 1^{11} , ---}

- 9. Show that following languages are not regular
 - $L=\{a^nb^m \mid n, m \ge 0 \text{ and } n < m\}$
 - $L=\{a^nb^m \mid n, m \ge 0 \text{ and } n > m\}$
 - $L=\{a^nb^mc^md^n \mid n, m \ge 1\}$
 - $L = \{a^n \mid n \text{ is a perfect square }\}$
 - $L = \{a^n \mid n \text{ is a perfect cube }\}$
- 10. Apply pumping lemma to following languages and understand why we cannot complete proof
 - L={ $a^naba \mid n \ge 0$ }
 - $L=\{a^nb^m \mid n, m \ge 0\}$
- 11. P.T. If L and M are regular languages, then so is L U M.
- 12. P.T. If L is a regular language over alphabet S, then $L = \Sigma^* L$ is also a regular language.
- 13. P.T. If L is a regular language over alphabet Σ , then, L = Σ^* L is also a regular language
- 14. Write a DFA to accept the intersection of L1=(a+b)*a and L2=(a+b)*b that is for L1 \cap L2.
- 15. Find the DFA to accept the intersection of L1=(a+b)*ab (a+b)* and L2=(a+b)*ba (a+b)* that is for L1 \cap L2
- 16. P.T. If L and M are regular languages, then so is L M.
- ^{17.} P.T. If L is a regular language, so is L^{R}
- 18. If L is a regular language over alphabet Σ , and h is a homomorphism on Σ , then h (L) is also regular.
- 19. If h is a homomorphism from alphabet S to alphabet T, and L is a regular language over T, then h⁻¹ (L) is also a regular language.
- 20. Design context-free grammar for the following cases

a) $L=\{ 0n1n | n \ge l \}$

- b) L={aibjck $|i\neq j \text{ or } j\neq k$ }
- 21. Generate grammar for RE 0*1(0+1)*

UNIT 4: Context Free Grammar and languages

- 4.1 Context free grammars
- 4.2 parse trees
- 4.3 Applications
- 4.4 ambiguities in grammars and languages

4.1 : Context free grammar

Context Free grammar or CGF, G is represented by four components that is G=(V,T,P,S), where V is the set of variables, T the terminals, P the set of productions and S the start symbol.

Example: The grammar G_{pal} for palindromes is represented by $G_{pal} = (\{P\}, \{0,1\}, A, P)$ where A represents the set of five productions 1. $P \rightarrow \in$

2.	P→0
3.	P → 1
4.	P→0P0
5.	P→1P1

Derivation using Grammar

Ε Consider a context-free grammar Ε F for simple expressions 1. $E \rightarrow I$ Τ 2. $E \rightarrow E + E$ $E \rightarrow E * E$ 3. $E \rightarrow (E)$ 4. a 5. $I \rightarrow a$ I→b 6. 7. $I \rightarrow Ia$ 8. $I \rightarrow Ib$ $I \rightarrow I0$ 9. $I \rightarrow I1$ 10.

4.2: parse trees

Parse trees are trees labeled by symbols of a particular CFG. Leaves: labeled by a terminal or ε .

Interior nodes: labeled by a variable.

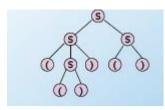
Children are labeled by the right side of a

production for the parent.

Root: must be labeled by the start symbol.

Example: Parse Tree

S -> SS | (S) | ()

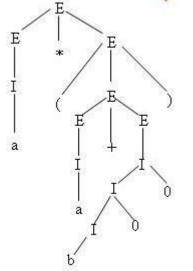


Example 1: Leftmost Derivation

The inference that a (a+b00) is in the language of variable E can be reflected in a derivation of that string, starting with the string E. Here is one such derivation:

 $E \rightarrow E * E \rightarrow I * E \rightarrow a * E \rightarrow$ $a * (E) \rightarrow a * (E + E) \rightarrow a * (I + E) \rightarrow a * (a + E) \rightarrow$ $a * (a + I) \rightarrow a * (a + I0) \rightarrow a * (a + I00) \rightarrow a * (a + b00)$

Leftmost Derivation - Tree



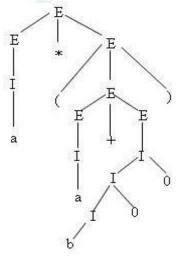
Example 2: Rightmost Derivations

The derivation of Example 1 was actually a leftmost derivation. Thus, we can describe the same derivation by:

 $E \rightarrow E * E \rightarrow E * (E) \rightarrow E * (E + E) \rightarrow E * (E + I0) \rightarrow E * (E + I0) \rightarrow E * (E + I00) \rightarrow E * (E + b00) \rightarrow E * (I + b00) \rightarrow E * (a + b00) \rightarrow I * (a + b00) \rightarrow a * (a + b00)$

We can also summarize the leftmost derivation by saying $E \rightarrow a * (a + b00)$, or express several steps of the derivation by expressions such as $E * E \rightarrow a * (E)$.

Rightmost Derivation - Tree



There is a rightmost derivation that uses the same replacements for each variable, although it makes the replacements in different order. This rightmost derivation is:

 $E \rightarrow E * E \rightarrow E * (E) \rightarrow E * (E + E) \rightarrow$ $E * (E + I) \rightarrow E * (E + I0) \rightarrow E * (E + I00) \rightarrow E * (E + b00) \rightarrow$ $E * (I + b00) \rightarrow E * (a + b00) \rightarrow I * (a + b00) \rightarrow a * (a + b00)$ This derivation allows us to conclude $E \rightarrow a * (a + b00)$

Consider the Grammar for string(a+b)*c

 $E \rightarrow E + T | T$ $T \rightarrow T * F | F$ $F \rightarrow (E) | a | b | c$

Leftmost Derivation $E \rightarrow T \rightarrow T^*F \rightarrow F^*F \rightarrow (E)^*F \rightarrow (E+T)^*F \rightarrow (T+T)^*F \rightarrow (F+T)^*F \rightarrow (a+T)^*F \rightarrow (a+F)^*F \rightarrow (a+b)^*F \rightarrow (a+b)^*c$

Rightmost derivation $E \rightarrow T \rightarrow T^*F \rightarrow T^*c \rightarrow F^*c \rightarrow (E)^*c \rightarrow (E+T)^*c \rightarrow (E+F)^*c$ $\rightarrow (E+b)^*c \rightarrow (T+b)^*c \rightarrow (F+b)^*c \rightarrow (a+b)^*c$

Example 2: Consider the Grammar for string (a,a) S->(L)|a L->L,S|S

Leftmost derivation

Dept of CSE,SJBIT

 $S \rightarrow (L) \rightarrow (L,S) \rightarrow (S,S) \rightarrow (a,S) \rightarrow (a,a)$

Rightmost Derivation $S \rightarrow (L) \rightarrow (L,S) \rightarrow (L,a) \rightarrow (S,a) \rightarrow (a,a)$

<u>The Language of a Grammar</u>

If G(V,T,P,S) is a CFG, the language of G, denoted by L(G), is the set of terminal strings that have derivations from the start symbol.

 $L(G) = \{w \text{ in } T \mid S \rightarrow w\}$

Sentential Forms

Derivations from the start symbol produce strings that have a special role called "sentential forms". That is if G = (V, T, P, S) is a CFG, then any string in $(V \cup T)^*$ such that $S \rightarrow A$ is a sentential form. If $S \rightarrow A$, then is a left – sentential form, and if $S \rightarrow A$

then is a right – sentential form. Note that the language L(G) is those sentential forms that are in T^{*}; that is they consist solely of terminals.

For example, E * (I + E) is a sentential form, since there is a derivation $E \rightarrow E * E \rightarrow E * (E) \rightarrow E * (E + E) \rightarrow E * (I + E)$

However this derivation is neither leftmost nor rightmost, since at the last step, the middle E is replaced.

As an example of a left – sentential form, consider a * E, with the leftmost derivation. E \rightarrow E * E \rightarrow I * E \rightarrow a * E

Additionally, the derivation

$$E \rightarrow E * E \rightarrow E * (E) \rightarrow E * (E + E)$$

Shows that

E * (E + E) is a right – sentential form.

4.3: Applications of Context – Free Grammars

- Parsers
- The YACC Parser Generator
- Markup Languages
- XML and Document typr definitions

The YACC Parser Generator

 $E \rightarrow E+E | E^*E | (E)|id$ $% { #include <stdio.h>}$ $% }$ % token ID id% % $Exp : id { $$ = $1 ; printf ("result is %d\n", $1);}$ $| Exp ,,+" Exp { $$ = $1 + $3;}$ $| Exp ,,*" Exp { $$ = $1 * $3; }$

```
| ,,(,, Exp,,)" {\$\$ = \$2; }
%%
int main (void) {
return yyparse ();
}
void yyerror (char *s) {
fprintf (stderr, "%s\n", s);
}
%{
#include "y.tab.h"
%}
%%
[0-9]+
               {yylval.ID = atoi(yytext); return id;}
[ t n]
[+*()]
                       {return yytext[0];}
                       {ECHO; yyerror ("unexpected character");}
```

```
%%
```

```
Example 2:
```

```
%{
#include <stdio.h>
%}
% start line
%token <a_number> number
%type <a_number> exp term factor
%%
line : exp ';' {printf ("result is %d(n", $1);}
exp : term \{\$\$ = \$1;\}
        | \exp '+' term \{ \$\$ = \$1 + \$3; \}
        |\exp'-' \operatorname{term} \{\$\$ = \$1 - \$3;\}
term : factor {$$ = $1;}
        | \text{ term } '*' \text{ factor } \{\$\$ = \$1 * \$3; \}
        | \text{ term '/' factor } \{\$\$ = \$1 / \$3; \}
;
factor : number \{\$\$ = \$1;\}
|'(' \exp ')' \{ \$\$ = \$2; \}
;
%%
int main (void) {
return yyparse ();
}
void yyerror (char *s) {
fprintf (stderr, "%s\n", s);
}
```

% { #include "y.tab.h" % } %% [0-9]+ {yylval.a_number = atoi(yytext); return number;} [\t\n] ; [-+*/();] {return yytext[0];} . {ECHO; yyerror ("unexpected character");} %%

Markup Languages

Functions

Creating links between documentsDescribing the format of the document

Example

The Things I hate

1. Moldy bread

2. People who drive too slow In the fast lane

HTML Source

<P> The things I hate: Moldy bread People who drive too slow In the fast lane

HTML Grammar

•Char		a A
•Text		e Char Text
•Doc		e Element Doc
•Eleme	ent	Text
		 Doc
		Doc
		 List
5.	List-Iter	n Doc
6.	List	e List-Item List Start symbol

XML and Document type definitions.

1.	A → E1,E2.	
		A→BC
		B→E1
		C→E2
2.	A → E1 E2.	
		A→E1
		A→E2
3.	A→(E1)*	
		А→ВА
		А→Е
		B→E1
4.	A→(E1)+	
		А→ВА
		А→В
		B→E1
5.	A→(E1)?	
		А→Е
		A→E1

4.4 : Ambiguity

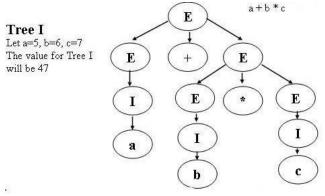
A context – free grammar G is said to be ambiguous if there exists some $w \in L(G)$ which has at least two distinct derivation trees. Alternatively, ambiguity implies the existence of two or more left most or rightmost derivations.

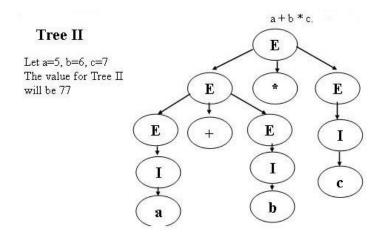
Ex:-

Consider the grammar G=(V,T,E,P) with $V=\{E,I\}$, $T=\{a,b,c,+,*,(,)\}$, and productions.

 $E \rightarrow I,$ $E \rightarrow E+E,$ $E \rightarrow E^*E,$ $E \rightarrow (E),$ $I \rightarrow a|b|c$

Consider two derivation trees for a + b * c.





Now unambiguous grammar for the above Example:

 $E \rightarrow T, T \rightarrow F, F \rightarrow I, E \rightarrow E+T, T \rightarrow T^*F,$ $F \rightarrow (E), I \rightarrow a|b|c$

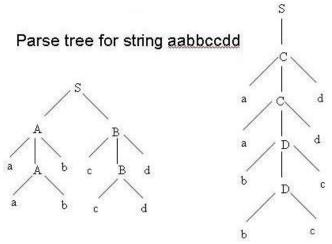
Inherent Ambiguity

A CFL L is said to be inherently ambiguous if all its grammars are ambiguous <u>Example:</u>

Condider the Grammar for string aabbccdd

 $S \rightarrow AB | C$ $A \rightarrow aAb | ab$ $B \rightarrow cBd | cd$ $C \rightarrow aCd | aDd$ D - bDc | bc

Parse tree for string aabbccdd



Unit 4: Recommended Questions

- 1) Design context-free grammar for the following cases
 - a) L={ $0n1n | n \ge l$ } b) L={aibjck $|i\neq j \text{ or } j\neq k$ }
- 2) The following grammar generates the language of RE 0*1(0+1)* $S \rightarrow A|B$ $A \rightarrow 0A|E$ $B \rightarrow 0B|1B|E$ Give leftmost and rightmost derivations of the following strings a) 00101 b) 1001 c) 00011
- 3) Consider the grammar

 $S \rightarrow aS|aSbS|E$ Show that deviation for the string aab is ambiguous

- 4) Suppose h is the homomorphism from the alphabet $\{0,1,2\}$ to the alphabet $\{a,b\}$ defined by h(0) = a; h(1) = ab & h(2) = ba
 - a) What is h(0120)? b) What is h(21120) ? c) If L is the language L(01*2), what is h(L)? d) If L is the language L(0+12), what is h(L)? e) If L is the language $L(a(ba)^*)$, what is h-1(L)?
- 5) Design context-free grammar for the following cases
 - a) L={ $0n1n | n \ge l$ } b) L={aibjck $|i\neq j \text{ or } j\neq k$ }
- 6) The following grammar generates the language of RE

c) 00011

0*1(0+1)* $S \rightarrow A|B$ $A \rightarrow 0A|E$ $B \rightarrow 0B|1B|E$ Give leftmost and rightmost derivations of the following strings a) 00101

7) Consider the grammar

 $S \rightarrow aS|aSbS|E$

b) 1001

Show that deviation for the string aab is ambiguous

- 8) Suppose h is the homomorphism from the alphabet {0,1,2} to the alphabet { a,b} defined by h(0) = a; h(1) = ab & h(2) = ba
 - a) What is h(0120) ?
 - b) What is h(21120) ?
 - c) If L is the language L(01*2), what is h(L)?
 - d) If L is the language L(0+12), what is h(L)?
 - e) If L is the language $L(a(ba)^*)$, what is h-1(L)?

UNIT-5: PUSH DOWN AUTOMATA

- 5.1: Definition of the pushdown automata
- 5.2: The languages of a PDA
- 5.3: Equivalence of PDA and CFG
- 5.4: Deterministic pushdown automata

5.1 : Definition of pushdown Automata:

As Fig. <u>5.1</u> indicates, a *pushdown automaton* consists of three components: 1) an input tape, 2) a control unit and 3) a stack structure. The input tape consists of a linear configuration of cells each of which contains a character from an alphabet. This tape can be moved one cell at a time to the left. The stack is also a sequential structure that has a first element and grows in either direction from the other end. Contrary to the tape head associated with the input tape, the head positioned over the current stack element can read and write special stack characters from that position. The current stack element is always the top element of the stack, hence the name ``stack". The control unit contains both tape heads and finds itself at any moment in a particular state.

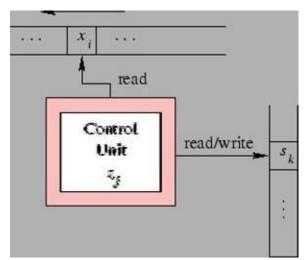


Figure 5.1: Conceptual Model of a Pushdown Automaton

A (non-deterministic) **finite state pushdown automaton** (abbreviated PDA or, when the context is clear, an automaton) is a 7-tuple $\mathbb{P} = (X, Z, \mathbb{B}, R, z_A, S_A, Z_F)$, where

- $X = \{x_1, \dots, x_m\}$ is a finite set of *input symbols*. As above, it is also called an *alphabet*. The *empty symbol* is *not* a member of this set. It does, however, carry its usual meaning when encountered in the input.
- $Z = \{z_1, \dots, z_n\}$ is a finite set of states.
- $\mathbf{S} = \{s_1, \dots, s_p\}$ is a finite set of stack symbols. In this case
- $R = ((X \cup \{\lambda\}) \times Z \times =) \times (Z \times =))$ is the transition relation.
- z_A is the *initial state*.
- $S_{\rm A}$ is the *initial stack symbol*.
- $Z_{\rm F} = K$ is a distinguished set of *final states*

5.2 The language of a PDA

 $P = (Q, \Sigma, \Gamma, \delta, q_0, Z_0, F)$ There are two ways to define the language of a PDA $L(P) \subseteq \Sigma^*$). because there are two notions of acceptance: Acceptance by final state $L(P) = \{ w \mid (q_0, w, Z_0) \vdash_P^* (q, \epsilon, \gamma) \land q \in F \}$ That is the PDA accepts the word w if there is any sequence of IDs starting from (q, ϵ, γ) , where $q \in F$ (q_0, w, Z_0) is one of the final states. Here it and leading to doesn't play a role what the contents of the stack are at the end. In our example the PDA represented as P_0 would accept 0110 because $(q_0, 0110, \#) \vdash_{P_0}^* (q_2, \epsilon, \epsilon)$ and $q_2 \in F$. Hence we conc Hence we conclude $0110 \in L(P_0)$ On the other hand since there is no successful sequence of IDs starting with we know that $0011 \notin L(P_0)$ $(q_0, 0011, \#)$ Acceptance by empty stack $L(P) = \{ w \mid (q_0, w, Z_0) \vdash_P^* (q, \epsilon, \epsilon) \}$ That is the PDA accepts the word w if there is any sequence of IDs starting from (q, ϵ, ϵ) , in this case the final state plays no role. (q_0, w, Z_0) and leading to If we specify a PDA for acceptance by empty stack we will leave out the set of $P = (Q, \Sigma, \Gamma, \delta, q_0, Z_0)$ final states **F**and just use Our example automaton P_0 also works if we leave out F and use acceptance by empty stack. We can always turn a PDA which use one acceptance method into one which uses the other. Hence, both acceptance criteria specify the same class of languages.

5.3: Equivalence of PDA and CFG

The aim is to prove that the following three classes of languages are same:

- 1. Context Free Language defined by CFG
- 2. Language accepted by PDA by final state
- 3. Language accepted by PDA by empty stack

It is possible to convert between any 3 classes. The representation is shown in figure 1.

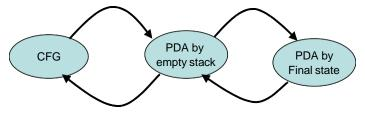


Figure 1: Equivalence of PDA and CFG

From CFG to PDA:

Given a CFG G, we construct a PDA P that simulates the leftmost derivations of G. The stack symbols of the new PDA contain all the terminal and non-terminals of the CFG. There is only one state in the new PDA; all the rest of the information is encoded in the stack. Most transitions are on O one for each production. New transitions are added, each one corresponding to terminals of G. For every intermediate sentential form uAO in the leftmost derivation of w (initially w = uv for some v), M will have AO on its stack after reading u. At the end (case u = w) the stack will be empty.

Let G = (V, T, Q, S) be a CFG. The PDA which accepts L(G) by empty stack is given by:

 $P = (\{q\}, T, V \diamondsuit T, \delta, q, S)$ where δ is defined by:

- 1. For each variable A include a transition, $\delta(q, \diamondsuit, A) = \{(q, b) \mid A \diamondsuit b \text{ is a production of } Q\}$
- 2. For each terminal a, include a transition $\delta(q, a, a) = \{(q, \clubsuit)\}$

CFG to PDA conversion is another way of constructing PDA. First construct CFG, and then convert CFG to PDA.

Example:

Convert the grammar with following production to PDA accepted by empty stack:

Solution:

 $P = (\{q\}, \{0, 1\}, \{0, 1, A, S\}, \delta, q, S)$, where δ is given by:

$$\delta(q, \diamondsuit, S) = \{(q, 0S1), (q, A)\}$$

$$\delta(q, \diamondsuit, A) = \{(q, 1A0), (q, S), (q, \diamondsuit)\}$$

$$\delta(q, 0, 0) = \{(q, \diamondsuit)\}$$

$$\delta(q, 1, 1) = \{(q, \diamondsuit)\}$$

From PDA to CFG:

Let $P = (Q, \Sigma, \Gamma, \delta, q_0, Z_0)$ be a PDA. An equivalent CFG is $G = (V, \Sigma, R, S)$, where $V = \{S, [pXq]\}$, where p, q $\diamondsuit Q$ and X $\diamondsuit \Gamma$, productions of R consists of

- 1. For all states p, G has productions S $\bigotimes [q_0 Z_0 p]$
- 2. Let $\delta(q,a,X) = \{(r, Y_1Y_2...Y_k)\}$ where a $\diamondsuit \Sigma$ or $a = \diamondsuit$, k can be 0 or any number and $r_1r_2...r_k$ are list of states. G has productions

 $[qXr_k]$ \diamondsuit $a[rY_1r_1]$ $[r_1Y_2r_2]$... $[r_{k-1}Y_kr_k]$

If k = 0 then [qXr] \clubsuita

Example:

Construct PDA to accept if-else of a C program and convert it to CFG. (This does not accept if –if –else-else statements).

Let the PDA $P = (\{q\}, \{i, e\}, \{X,Z\}, \delta, q, Z)$, where δ is given by:

$$\delta(q, i, Z) = \{(q, XZ)\}, \ \delta(q, e, X) = \{(q, \clubsuit)\} \text{ and } \delta(q, \diamondsuit, Z) = \{(q, \diamondsuit)\}$$

Solution:

Equivalent productions are:

S �[qZq] [qZq] �i[qXq][qZq]

Dept of CSE,SJBIT

[qXq] � e [qZq] � �

If [qZq] is renamed to A and [qXq] is renamed to B, then the CFG can be defined by:

 $G = (\{S, A, B\}, \{i, e\}, \{S \diamondsuit A, A \diamondsuit iBA | \diamondsuit, B \diamondsuit e\}, S)$

Example:

Convert PDA to CFG. PDA is given by $P = (\{p,q\}, \{0,1\}, \{X,Z\}, \delta, q, Z))$, Transition

function δ is defined by:

$$\begin{split} \delta(q, 1, Z) &= \{(q, XZ)\}\\ \delta(q, 1, X) &= \{(q, XX)\}\\ \delta(q, \spadesuit, X) &= \{(q, \bigstar)\}\\ \delta(q, 0, X) &= \{(p, X)\}\\ \delta(p, 1, X) &= \{(p, \bigstar)\}\\ \delta(p, 0, Z) &= \{(q, Z)\} \end{split}$$

Solution:

Add productions for start variable $S \diamondsuit [qZq] | [qZp]$ For $\delta(q, 1, Z) = \{(q, XZ)\}$ $[qZq] \diamondsuit 1[qXq][qZq]$ [qZq] **◆**1[qXp][pZq] $[qZp] \diamondsuit 1[qXq][qZp]$ $[qZp] \diamondsuit 1[qXp][pZp]$ For $\delta(q, 1, X) = \{(q, XX)\}$ $[qXq] \diamondsuit 1[qXq][qXq]$ [qXq] 1[qXp][pXq] $[qXp] \diamondsuit 1[qXq][qXp]$ [qXp] **(**1[qXp][pXp] For $\delta(q, \diamondsuit, X) = \{(q, \diamondsuit)\}$ [qXq] � � For $\delta(q, 0, X) = \{(p, X)\}$ [qXq] �0[pXq] [qXp] �0[pXp] For $\delta(p, 1, X) = \{(p, \clubsuit)\}$ [pXp] •1

For $\delta(p, 0, Z) = \{(q, Z)\}$ [pZq] 0[qZq][pZp] 0[qZp]

Renaming the variables [qZq] to A, [qZp] to B, [pZq] to C, [pZp] to D, [qXq] to E [qXp] to F, [pXp] to G and [pXq] to H, the equivalent CFG can be defined by:

 $G = ({S, A, B, C, D, E, F, G, H}, {0,1}, R, S)$. The productions of R also are to be renamed accordingly.

5.4 : Deterministic PDA

NPDA provides non-determinism to PDA. Deterministic PDA's (DPDA) are very useful for use in programming languages. For example Parsers used in YACC are DPDA's.

Definition:

A PDA P= (Q, Σ , Γ , δ , q₀, Z₀, F) is deterministic if and only if, 1. δ (q,a,X) has at most one member for q \mathbf{Q} , a $\mathbf{Q}\Sigma$ or a= \mathbf{Q} and X $\mathbf{Q}\Gamma$ 2.If δ (q,a,X) is not empty for some a $\mathbf{Q}\Sigma$, then δ (q, \mathbf{Q} ,X) must be empty

DPDA is less powerful than nPDA. The Context Free Languages could be recognized by

nPDA. The class of language DPDA accept is in between than of Regular language and

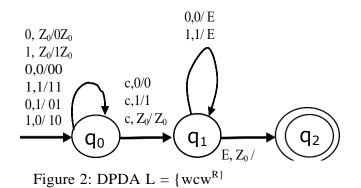
CFL. NPDA can be constructed for accepting language of palindromes, but not by

DPDA.

Example:

Construct DPDA which accepts the language $L = \{wcw^R | w \diamondsuit \{a, b\}^*, c \diamondsuit \Sigma\}$.

The transition diagram for the DPDA is given in figure 2.



DPDA and Regular Languages:

The class of languages DPDA accepts is in between regular languages and CFLs. The DPDA languages include all regular languages. The two modes of acceptance are not same for DPDA.

To accept with final state:

If L is a regular language, L=L(P) for some DPDA P. PDA surely includes a stack, but the DPDA used to simulate a regular language does not use the stack. The stack is inactive always. If A is the FA for accepting the language L, then $\delta_P(q,a,Z)=\{(p,Z)\}$ for all p, q $\diamondsuit Q$ such that $\delta_A(q,a)=p$.

To accept with empty stack:

Every regular language is not N(P) for some DPDA P. A language L = N(P) for some DPDA P if and only if L has prefix property. Definition of prefix property of L states that if x, y \clubsuit L, then x should not be a prefix of y, or vice versa. Non-Regular language L=WcW^R could be accepted by DPDA with empty stack, because if you take any x, y \clubsuit L(WcW^R), x and y satisfy the prefix property. But the language, L={0*} could be accepted by DPDA with final state, but not with empty stack, because strings of this language do not satisfy the prefix property. So N(P) are properly included in CFL L, ie. N(P) \clubsuit L

DPDA and Ambiguous grammar:

DPDA is very important to design of programming languages because languages DPDA accept are unambiguous grammars. But all unambiguous grammars are not accepted by DPDA. For example S OS0|1S1| OS0 is an unambiguous grammar corresponds to the language of palindromes. This is language is accepted by only nPDA. If L = N(P) for DPDA P, then surely L has unambiguous CFG.

If L = L(P) for DPDA P, then L has unambiguous CFG. To convert L(P) to N(P) to have

prefix property by adding an end marker \$ to strings of L. Then convert N(P) to CFG G".

From G" we have to construct G to accept L by getting rid of \$.So add a new production

\$ a variable of G.

UNIT 5 : Recommended questions

- a. Convert to PDA, CFG with productions:
 - A � aAA, A � aS | bS | a
 S � SS | (S) | �
 - 3. S \diamond aAS | bAB | aB, A \diamond bBB | aS | a, B \diamond bA | a

b. Convert to CFG, PDA with transition function:

$$\begin{split} \delta(q, 0, Z) &= \{(q, XZ)\}\\ \delta(q, 0, X) &= \{(q, XX)\}\\ \delta(q, \spadesuit, X) &= \{(q, XX)\}\\ \delta(p, 1, X) &= \{(p, \bigstar)\}\\ \delta(p, \bigstar, X) &= \{(p, \bigstar)\}\\ \delta(p, 1, Z) &= \{(p, \bigstar)\}\\ \delta(p, 1, Z) &= \{(p, \bigstar)\}\\ \end{split}$$

Unit-6:PROPERTIES OF CONTEXT FREE LANGUAGES

6.1 Normal forms for CFGS6.2The pumping lemma for CFGS6.3closure properties of CFLS

Dept of CSE,SJBIT

The goal is to take an arbitrary Context Free Grammar G = (V, T, P, S) and perform transformations on the grammar that preserve the language generated by the grammar but reach a specific format for the productions. A CFG can be simplified by eliminating

6.1 Normal forms for CFGS

How to simplify?

- Simplify CFG by eliminating
- Useless symbols
 - Those variables or terminals that do not appear in any derivation of a terminal

string starting from Start variable

- - productions
 - A ��, where A is a variable
- Unit production
 - A �B, A and B are variables
- Sequence to be followed
- 1. Eliminate �- productions from G and obtain G1
- 2. Eliminate unit productions from G1 and obtain G2
- 3. Eliminate useless symbols from G2and obtain G3
- 1. Eliminate useless symbols:

Definition: Symbol X is useful for a grammar G = (V, T, P, S) if there is $S^* \diamondsuit \diamondsuit X \diamondsuit * \diamondsuit w, w \diamondsuit \diamondsuit *$. If X is not useful, then it is useless.

Omitting useless symbols from a grammar does not change the language generated

• Example

$S \to aSb \epsilon A$	$S \rightarrow A$
$A \rightarrow aA$	$A \to aA \mid \epsilon$
A is a useless symbol	$B \to b B$
	B is a useless symbol

• Symbol X is useful if both

– X is generating

• If X $^{*}\Rightarrow$ w,where w $\mathbf{O}T^{*}$

- X is reachable

• If $S^* \Rightarrow \mathbf{O}X\mathbf{O}$

- Theorem:
- Let G=(V,T,P,S) be a CFG and assume that L(G)

grammar without useless symbols by

- 1. Eliminating non generating symbols
- 2. Eliminating symbols that are non reachable
- Elimination in the order of 1 followed by 2

1. Eliminating non generating symbols

Generating symbols follow to one of the categories below:

- 1. Every symbol of T is generating
- 2. If A $\diamond \diamond$ and \diamond is already generating, then A is generating

Non-generating symbols = V- generating symbols.

• Example : S �AB|a, A �a

- -1 followed by 2 gives S $\bigcirc \Box a$
- -2 followed by 1 gives S $\textcircled{}_{-a}$, A $\textcircled{}_{a}$
 - A is still useless
 - Not completely all useless symbols eliminated
 - Eliminate non generating symbols
- Every symbol of T is generating
- If A O and O is already generating, then A is generating
- Example

1. $G = (\{S,A,B\}, \{a\}, S \diamondsuit AB | a, A \diamondsuit a\}, S)$ here B is non generating symbol

After eliminating B, G1= ($\{S,A\}, \{a\}, \{S \diamondsuit a, A \diamondsuit a\}, S$)

2. S �aS|A|C, A �a, B �aa, C �aCb

After eliminating C gets, S aS|A, A a, B a

2. Eliminate symbols that are non reachable

- Draw dependency graph for all productions



Dept of CSE,SJBIT

C 🔷 xDy

- If no edge reaching a variable X from Start

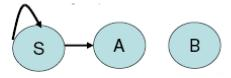
symbol, X is non reachable

- Example
 - 1. $G = (\{S,A\}, \{a\}, \{S \diamondsuit a, A \diamondsuit a\}, S)$

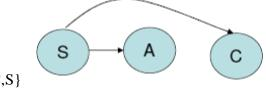
After eliminating A, $G1 = (\{S\}, \{a\}, \{S \diamondsuit a\}, S)$

2. S �aS|A, A �a, B �aa

After eliminating B, S �aS|A, A �a



- Example
- -S AB | CA, B BC | AB, A a, C AB | b
- 1. Eliminate non generating symbols V1 = {A,C,S} P1 = {S \diamond CA, A \diamond a, C \diamond b }
- 2. Eliminate symbols that are non reachable



 $V2 = \{A, C, S\}$

```
P2 = \{S \diamondsuit \Box CA, A \diamondsuit a, C \diamondsuit b
```

ExercCSEs

- Eliminate useless symbols from the grammar
- 1. $P = \{S \diamondsuit aAa, A \diamondsuit Sb | bCC, C \diamondsuit abb, E \diamondsuit aC \}$
- 2. $P = \{S \diamondsuit aBa | BC, A \diamondsuit aC | BCC, C \diamondsuit a, B \diamondsuit bcc, D \diamondsuit E, E \diamondsuit d \}$
- 3. P= {S �aAa, A �bBB, B �ab, C �aB }
- 4. $P = \{ S \diamondsuit aS | AB, A \diamondsuit bA, B \diamondsuit AA \}$

Eliminate � productions

• Most theorems and methods about grammars G assume L(G) does not contain \clubsuit

 $S \rightarrow ABA, A \rightarrow aA \mid \diamondsuit, B \rightarrow bB \mid \diamondsuit$

The procedure to find out an equivalent G with out �-productions

- 1. Find nullable variables
- 2. Add productions with nullable variables removed.
- 3. Remove �-productions and duplicates

Step 1: Find set of nullable variables

Nullable variables: Variables that can be replaced by null (). If A () then A is a nullable variable.

In the grammar with productions S \diamond ABA, A \diamond aA | \diamond , B \diamond bB | \diamond , A is nullable because of the production A \diamond \diamond . B is nullable because of the production B \diamond \diamond . S is nullable because both A and B are nullable.

Step 1: Algorithm to find nullable variables

V: set of variables

```
N0 \leftarrow {A | A in V, production A \rightarrow \diamondsuit}
```

repeat

 $Ni \leftarrow N_{i-1}U\{A | A \text{ in } V, A \rightarrow A, A \text{ in } N_{i-1}\}$

until $N_i = N_{i-1}$

• Step 2: For each production of the form A w, create all possible productions of the form A w", where w" is obtained from w by removing one or more occurrences of nullable variables

• Example:

 $\mathbf{S} \xrightarrow{} \mathbf{A}\mathbf{B}\mathbf{A} \mid \mathbf{B}\mathbf{A} \mid \mathbf{A}\mathbf{A} \mid \mathbf{A}\mathbf{B} \mid \mathbf{A} \mid \mathbf{B} \mid \clubsuit$

 $A \rightarrow aA | \diamondsuit_{-}^{-} | a$

 $B \rightarrow bB | \bigcirc | b$

• Step 3: The desired grammar consists of the original productions together with the productions constructed in step 2, minus any productions of the form A

• Example:

 $S \rightarrow ABA | BA | AA | AB | A | B$

 $A \rightarrow aA \mid a$

 $B \rightarrow bB \mid b$

PROBLEM:

 $G = (\{S,A,B,D\}, \{a\}, \{S \rightarrow aS | AB, A \rightarrow \diamond_{-}, B \rightarrow \diamond, D \rightarrow b\}, S)$

• Solution:

Nullable variables = $\{S, A, B\}$

New Set of productions:

 $S \rightarrow aS \mid a$

 $S \rightarrow AB | A | B$

D →b

 $G1=(\{S,B,D\}, \{a\}, \{S \rightarrow aS|a|AB|A|B, D \rightarrow b\}, S)$

• Eliminate �- productions from the grammar

Eliminate unit production

Definition:

• Unit production is of form A DB, A and B are variables

Unit productions could complicate certain proofs and they also introduce extra steps into derivations that technically need not be there. The algorithm for eliminating unit productions from the set of production P is given below:

• Algorithm

1. Add all non unit productions to P1

```
2. For each unit production A \Diamond \square B, add to P1 all productions A \Diamond \square \Diamond, where B \Diamond \square \Diamond \square is a non-unit production in P.
```

3. Delete all the unit productions

Example (1): Consider the grammar with production

 $S \rightarrow ABA | BA | AA | AB | A | B$

 $A \rightarrow aA \mid a$

B→bB | b

Solution:

- Unit productions are $S \rightarrow A, S \rightarrow B$
- A and B are derivable
- Add productions from derivable

 $S {\boldsymbol{\rightarrow}} ABA \mid BA \mid AA \mid AB \mid A \mid B \mid aA \mid a \mid bB \mid b$

- $A \rightarrow aA \mid a$
- $B \rightarrow bB \mid b$
- Remove unit productions
 - $S \rightarrow ABA | BA | AA | AB | aA | a | bB | b$
 - $\mathbf{A} \not \rightarrow \mathbf{a} \mathbf{A} \mid \mathbf{a}$
 - $B \rightarrow bB \mid b$

Example (2): $S \rightarrow Aa \mid B, A \rightarrow a \mid bc \mid B, B \rightarrow A \mid bb$

- Solution Unit productions are
- $S \rightarrow B, A \rightarrow B, B \rightarrow A, A and B are derivable$
- Add productions from derivable and eliminate unit productions
- $S \rightarrow bb \mid a \mid bc$
- $A \rightarrow a | bc | bb$
- $B \rightarrow bb \mid a \mid bc$

Example (3) : Eliminate useless symbols, \clubsuit -productions and unit productions from $S \rightarrow a \mid aA \mid B \mid C, A \rightarrow aB \mid \diamondsuit, B \rightarrow aA, C \rightarrow cCD, D \rightarrow ddd$

Soulution– Eliminate **�**-productions

Nullable = $\{A\}$

 $P_1 = \{S \rightarrow a | aA | B | C, A \rightarrow aB, B \rightarrow aA | a, C \rightarrow cCD, D \rightarrow ddd\}$

-- Eliminate unit productions

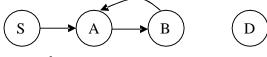
Unit productions: $S \rightarrow B$, $S \rightarrow C$ Derivable variables: B & C

 $P_2 = \{S \rightarrow a | aA | cCD, A \rightarrow aB, B \rightarrow aA | a, C \rightarrow cCD, D \rightarrow ddd\}$

- Eliminate useless symbols
- · After eliminate non generating symbols

 $P_3 = \{S \rightarrow a | aA, A \rightarrow aB, B \rightarrow aA | a, D \rightarrow ddd\}$

• After eliminate symbols that are non reachable



 $P_4 = \{S \rightarrow a | aA, A -->aB, B -->aA | a\}$

• So the equivalent grammar $G1 = (\{S,A,B\}, \{a\}, \{S \rightarrow a|aA, A \rightarrow aB, B \rightarrow aA|a\}, S)$

Simplified Grammar:

If you have to get a grammar without \clubsuit - productions, useless symbols and unit productions, follow the sequence given below:

- 1. Eliminate \clubsuit productions from G and obtain G₁
- 2. Eliminate unit productions from G_1 and obtain G_2
- 3. Eliminate useless symbols from G_2 and obtain G_3

Chomsky Normal Form (CNF)

• Every nonempty CFL without �, has a grammar with productions of the form

1. A --> BC, where A, B, C $\bigcirc \Box V$

- 2. A --> a, where A $\bigcirc \Box V$ and a $\oslash \Box T$
- Algorithm:
- 1. Eliminate useless symbols, �-productions and unit productions from the grammar
- 2. Elimination of terminals on RHS of a production
- a) Add all productions of the form A \rightarrow BC or A \rightarrow a to P₁
- b) Consider a production A $\rightarrow X_1X_2...X_n$ with some terminals of RHS. If X_i is a terminal
- say a_i, then add a new variable C_{ai} to V₁ and a new production C_{ai} -->ai to P₁. Replace Xi
- in A production of P by C_{ai}
- c) Consider A --> $X_1X_2...X_n$, where n $\clubsuit3$ and all $X_{i,s}$ are
- variables. Introduce new productions A -->X1C1,
- C_1 --> X_2C_2 , ..., C_{n-2} --> $X_{n-1}X_n$ to P_1 and C_1 , C_2 , ..., C_{n-2} to V_1
- **Example (4):** Convert to CNF:
- S -->aAD, A --> aB | bAB, B -->b, D -->d
- **Solution** Step1: Simplify the grammar
 - already simplified
 - Step2a: Elimination of terminals on RHS
 - S -->aAD to S --> C_aAD , C_a -->a

A -->
$$aB$$
 to A --> C_aB

A --> bAB to A -->
$$C_bAB$$
, C_b --> b

- Step2b: Reduce RHS with 2 variables

S -->
$$C_aAD$$
 to S --> C_aC_1 , C_1 --> AD

A -->
$$C_bAB$$
 to A --> C_bC_2 , C_2 --> AB

• Grammar converted to CNF:

Example (5): Convert to CNF:P={S -->ASB $| \diamondsuit$, A --> aAS $| a, B -->SbS | A | bb}$

Solution: – Step1: Simplify the grammar

• Eliminate �-productions (S -->�)

$$P_1 = \{S \rightarrow ASB | AB, A \rightarrow aAS | aA | a, B \rightarrow SbS | Sb | bS | b| A | bb \}$$

• Eliminate unit productions (B-->A)

$$P_2 = \{S \dashrightarrow ASB | AB, A \dashrightarrow aAS | aA | a, B \dashrightarrow SbS | Sb | bS | b| bb | aAS | aA | a \}$$

- Eliminate useless symbols: no useless symbols
- Step2: Convert to CNF

 $P_{3}=\{S -->AC_{1}|AB, A --> C_{a}C_{2}|C_{a}A|a, B -->SC_{3} | SC_{b} | C_{b}S | b | C_{b}C_{b}| C_{a}C_{2}|C_{a}A|a, C_{a}-->a, C_{b} -->b, C_{1} -->SB, C_{2} -->AS, C_{3} --> C_{b}S \}$

ExercCSEs:

• Convert to CNF:

- 1. S $\rightarrow aSa|bSb|a|b|aa|bb$
- 2. S -->bA|aB, A -->bAA|aS|a, B -->aBB|bS|b
- 3. S-->Aba, A -->aab, B -->AC
- 4. S -->0A0|1B1|BB, A -->C, B -->S|A, C -->S|
- 5. S -->aAa|bBb| �, A -->C|a, B -->C|b, C -->CDE|�, D -->A|B|ab

6.2: The Pumping Lemma for CFL

The *pumping lemma for regular languages* states that every sufficiently long string in a regular language contains a short sub-string that can be pumped. That is, inserting as many copies of the sub-string as we like always yields a string in the regular language.

The *pumping lemma for CFL's* states that there are always two short sub-strings close together that can be repeated, both the same number of times, as often as we like.

For example, consider a

CFL L={ $a^nb^n | n \diamondsuit 1$ }. Equivalent CNF grammar is having productions S � AC | AB, A � a, B � b, C � SB. The parse tree for the string a^4b^4

is given in figure 1[•] Both leftmost derivation and rightmost derivation have same parse tree because the grammar is unambiguous.

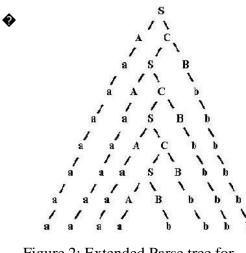


Figure 2: Extended Parse tree for 4 4

Figure : Parse tree for a^4b^4

Extend the tree by duplicating the terminals generated at each level on all lower levels. The extended parse tree for the string a^4b^4

is given in figure 2. Number of symbols at each level is at most twice of previous level. 1 symbols at level 0, 2 symbols at 1, 4 symbols at 2 $\dots 2^i$ symbols at level i. To have 2^n symbols at bottom level, tree must be having at least depth of n and level of at least n+1.

Pumping Lemma Theorem:

Let L be a CFL. Then there exists a constant $k \diamondsuit 0$ such that if z is any string in L such

that $|z| \diamondsuit k$, then we can write z = uvwxy such that

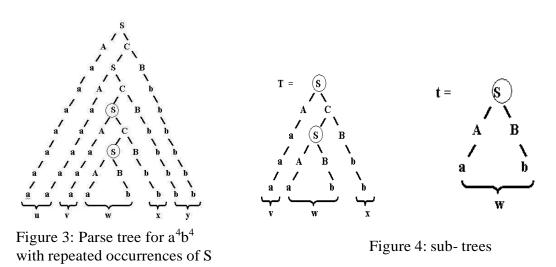
- 1. $|vwx| \diamondsuit k$ (that is, the middle portion is not too long).
- 2. vx � � (since v and x are the pieces to be "pumped", at least one of the strings we pump must not be empty).
- 3. For all i \mathbf{O} , $uv^i wx^i y$ is in L.

Proof:

The parse tree for a grammar G in CNF will be a binary tree. Let $k = 2^{n+1}$, where n is the number of variables of G. Suppose $z \diamondsuit L(G)$ and $|z| \diamondsuit k$. Any parse tree for z must be of depth at least n+1. The longest path in the parse tree is at least n+1, so this path must contain at least n+1 occurrences of the variables. By pigeonhole principle, some variables occur more than once along the path. Reading from bottom to top, consider the first pair of same variable along the path. Say X has 2 occurrences. Break z into uvwxy such that w is the string of terminals generated at the lower occurrence of X and vwx is the string generated by upper occurrence of X.

Example parse tree:

For the above example S has repeated occurrences, and the parse tree is shown in figure 3. w = ab is the string generated by lower occurrence of S and vwx = aabb is the string generated by upper occurrence of S. So here u=aa, v=a, w=ab, x=b, y=bb.



Let T be the subtree rooted at upper occurrence of S and t be subtree rooted at lower occurrence of S. These parse trees are shown in figure 4. To get uv^2wx^2y OL, cut out t and replace it with copy of T. The parse tree for uv^2wx^2y OL is given in figure 5. Cutting out t and replacing it with copy of T as many times to get a valid parse tree for uv^iwx^iy for i $Oldsymbol{O}$.

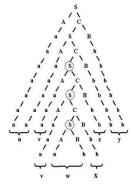


Figure 5: Parse tree

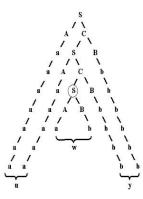


Figure 6: Parse tree for

To get uwy \clubsuit L, cut T out of the original tree and replace it with t to get a parse tree of $uv^0wx^0y = uwy$ as shown in figure 6.

Pumping Lemma game:

1. To show that a language L is not a CFL, assume L is context free.

- 2. Choose an "appropriate" string z in L
- 3. Express z = uvwxy following rules of pumping lemma
- 4. Show that $uv^k wx^k y$ is not in L, for some k
- 5. The above contradicts the Pumping Lemma
- 6. Our assumption that L is context free is wrong

Example:

Show that $L = \{a^i b^i c^i \mid i \diamondsuit 1\}$ is not CFL

Solution:

Assume L is CFL. Choose an appropriate $z = a^n b^n c^n = uvwxy$. Since $|vwx| \diamondsuit n$ then vwx can either consists of

- 1. All a"s or all b"s or all c"s
- 2. Some a"s and some b"s
- 3. Some b"s and some c"s

Case 1: vwx consists of all a"s

If $z = a^2b^2c^2$ and u =, w = a, w = a, x = a and $y = b^2c^2$ then, uv^2wx^2y will be $a^4b^2c^2$ $\clubsuit L$

Case 2: vwx consists of some a"s and some b"s

If
$$z = a^2b^2c^2$$
 and $u = a$, $v = a$, $w = \clubsuit$, $x = b$, $y = bc^2$, then uv^2wx^2y will be $a^3b^3c^2 \clubsuit L$

Case 3: vwx consists of some b"s and some c"s

If
$$z = a^2b^2c^2$$
 and $u = a^2b$, $v = b$, $w = c$, $x = \clubsuit$, $y = c$, then uv^2wx^2y will be $a^2b^3c^2$ $\clubsuit L$

If you consider any of the above 3 cases, uv^2wx^2y will not be having an equal number of a"s, b"s and c"s. But Pumping Lemma says uv^2wx^2y \clubsuit L. Can"t contradict the pumping lemma! Our original assumption must be wrong. So L is not context-free.

Example:

Show that $L = \{ww | w \diamondsuit \{0, 1\}^*\}$ is not CFL

Solution:

Assume L is CFL. It is sufficient to show that $L1 = \{0^m 1^n 0^m 1^n | m, n \diamondsuit 0\}$, where n is pumping lemma constant, is a CFL. Pick any $z = 0^n 1^n 0^n 1^n = uvwxy$, satisfying the conditions $|vwx| \diamondsuit n$ and $vx \bigstar \diamondsuit$

This language we prove by taking the case of i = 0, in the pumping lemma satisfying the condition $uv^i wx^i y$ for i $\diamondsuit 0$.

z is having a length of 4n. So if $|vwx| \diamondsuit n$, then $|uwy| \diamondsuit 3n$. According to pumping lemma, uwy \diamondsuit L. Then uwy will be some string in the form of tt, where t is repeating. If so, n $|t| \diamondsuit 3n/2$.

Suppose vwx is within first n 0's: let vx consists of k 0"s. Then uwy begins with $0^{n-k}1^n$

|uwy| = 4n-k. If uwy is some repeating string tt, then |t| = 2n-k/2. t does end in 0 but tt ends with 1. So second t is not a repetition of first t.

Example: $z = 0^3 1^3 0^3 1^3$, $vx = 0^2$ then uwy = $tt = 01^3 0^3 1^3$, so first $t = 01^3 0$ and second $t = 0^2 1^3$. Both t's are not same.

Suppose vwx consists of 1^{st} block of 0's and first block of 1's: vx consists of only 0"s if $x = \clubsuit$, then uwy is not in the form tt. If vx has at least one 1, then |t| is at least 3n/2 and first t ends with a 0, not a 1.

Very similar explanations could be given for the cases of vwx consists of first block of 1"s and vwx consists of 1^{st} block of 1"s and 2^{nd} block of 0"s. In all cases uwy is expected to be in the form of tt. But first t and second t are not the same string. So uwy is not in L and L is not context free.

Example:

Show that $L = \{0^i 1^j 2^i 3^j | i \diamondsuit 1, j \diamondsuit 1\}$ is not CFL

Solution:

Assume L is CFL. Pick $z = uvwxy = 0^n 1^n 2^n 3^n$ where $|vwx| \diamondsuit n$ and $vx \diamondsuit \diamondsuit$. . vwx can consist of a substring of one of the symbols or straddles of two adjacent symbols.

Case 1: vwx consists of a substring of one of the symbols

Then uwy has n of 3 different symbols and fewer than n of 4^{th} symbol. Then uwy is not in L.

Case 2: vwx consists of 2 adjacent symbols say 1 & 2

Then uwy is missing some 1"s or 2"s and uwy is not in L. If we consider any combinations of above cases, we get uwy, which is not CFL. This

contradicts the assumption. So L is not a CFL.

6.3 :Closure Properties of CFL

Many operations on Context Free Languages (CFL) guarantee to produce CFL. A few do not produce CFL. *Closure properties* consider operations on CFL that are guaranteed to produce a CFL. The CFL's are closed under *substitution, union, concatenation, closure* (*star*), *reversal, homomorphism* and *inverse homomorphism*. CFL's are not closed under *intersection* (but the intersection of a CFL and a regular language is always a CFL), *complementation*, and *set-difference*.

I. Substitution:

By substitution operation, each symbol in the strings of one language is replaced by an entire CFL language

Example:

 $S(0) = \{a^n b^n | n \diamondsuit 1\}, S(1) = \{aa, bb\} \text{ is a substitution on alphabet} \diamondsuit = \{0, 1\}.$

Theorem:

If a substitution s assigns a CFL to every symbol in the alphabet of a CFL L, then s(L) is a CFL.

Proof:

Dept of CSE,SJBIT

Let $G = (V, \diamondsuit, P, S)$ be grammar for the CFL L. Let $G_a = (V_a, T_a, P_a, S_a)$ be the grammar corresponding to each terminal a $\diamondsuit \diamondsuit$ and $V \diamondsuit V_a = \diamondsuit$. Then $G \diamondsuit = (V \diamondsuit, T \diamondsuit, P \diamondsuit, S)$ is a grammar for s(L) where

- $V \diamondsuit = V \diamondsuit V_a$
- $T \diamondsuit = union of T_a$ "s all for a $\diamondsuit \diamondsuit$
- •
- •
- P� consists of
 - ○
 All productions in any P_a for a ◆◆
 ○
 ○
 - $\circ~$ The productions of P, with each terminal a is replaced by S_a everywhere a occurs.

Example:

L = { $0^{n}1^{n}$ | n \diamondsuit 1}, generated by the grammar S \diamondsuit 0S1 | 01, s(0) = { $a^{n}b^{m}$ | m \diamondsuit n}, generated by the grammar S \diamondsuit aSb | A; A \diamondsuit aA | ab, s(1) = {ab, abc}, generated by the grammar S \diamondsuit abA, A \diamondsuit c | \diamondsuit

. Rename second and third S''s to S_0 and S_1 , respectively. Rename second A to B. Resulting grammars are:

$$\begin{split} \mathbf{S} & \diamondsuit & \mathbf{0}\mathbf{S}\mathbf{1} \mid \mathbf{0}\mathbf{1} \\ \mathbf{S}_0 & \diamondsuit & \mathbf{a}\mathbf{S}_0\mathbf{b} \mid \mathbf{A}; \ \mathbf{A} & \diamondsuit & \mathbf{a}\mathbf{A} \mid \mathbf{a}\mathbf{b} \\ \mathbf{S}_1 & \diamondsuit & \mathbf{a}\mathbf{b}\mathbf{B}; \ \mathbf{B} & \diamondsuit & \mathbf{c} \mid \diamondsuit \end{split}$$

In the first grammar replace 0 by S_0 and 1 by S_1 . The resulted grammar after substitution is:

$$\begin{split} & \mathbf{S} \diamondsuit \mathbf{S}_0 \mathbf{S} \mathbf{S}_1 \mid \mathbf{S}_0 \mathbf{S}_1 \\ & \mathbf{S}_0 \diamondsuit \mathbf{a} \mathbf{S}_0 \mathbf{b} \mid \mathbf{A}; \mathbf{A} \diamondsuit \mathbf{a} \mathbf{A} \mid \mathbf{a} \mathbf{b} \\ & \mathbf{S}_1 \diamondsuit \mathbf{a} \mathbf{b} \mathbf{B}; \mathbf{B} \diamondsuit \mathbf{c} \mid \diamondsuit \end{split}$$

II. Application of substitution:

a. Closure under union of CFL's L_1 and L_2 :

Use $L=\{a, b\}$, $s(a)=L_1$ and $s(b)=L_2$. Then $s(L)=L_1 \diamondsuit L_2$.

How t o get grammar for $L_1 \diamondsuit L_2$?

Add new start symbol S and rules S $\diamondsuit S_1 | S_2$

The grammar for $L_1 \diamondsuit L_2$ is G = (V, T, P, S) where $V = \{V_1 \diamondsuit V_2 \diamondsuit S\}$, $S \diamondsuit (V_1 \diamondsuit V_2)$ and $P = \{P_1 \diamondsuit P_2 \diamondsuit \{S \diamondsuit S_1 | S_2\}\}$

Example:

 $L_1 = \{a^n b^n \mid n \diamondsuit 0\}, \ L_2 = \{b^n a^n \mid n \diamondsuit 0\}.$ Their corresponding grammars are

 $G_1: S_1 \clubsuit aS_1b | \diamondsuit, G_2: S_2 \clubsuit bS_2a | \diamondsuit$

The grammar for $L_1 \diamondsuit L_2$ is

 $G = (\{S, S_1, S_2\}, \{a, b\}, \{S \diamondsuit S_1 | S_2, S_1 \diamondsuit aS_1 b | \diamondsuit, S_2 \diamondsuit bS_2 a\}, S).$

b. Closure under concatenation of CFL's L_1 and L_2 :

Let L={ab}, s(a)=L₁ and s(b)=L₂. Then $s(L)=L_1L_2$

How to get grammar for L_1L_2 ?

Add new start symbol and rule S $\diamondsuit S_1S_2$

The grammar for L_1L_2 is G = (V, T, P, S) where $V = V_1 \diamondsuit V_2 \diamondsuit \{S\}$, $S \diamondsuit V_1 \diamondsuit V_2$ and $P = P_1 \diamondsuit P_2 \diamondsuit \{S \diamondsuit S_1S_2\}$

Example:

 $L_1 = \{a^n b^n \mid n \diamondsuit 0\}, \ L_2 = \{b^n a^n \mid n \diamondsuit 0\} \text{ then } L_1 L_2 = \{a^n b^{\{n+m\}} a^m \mid n, \ m \diamondsuit 0\}$

Their corresponding grammars are $G_1: S_1 \diamondsuit aS_1b | \diamondsuit, G_2: S_2 \diamondsuit bS_2a | \diamondsuit$

The grammar for L_1L_2 is

 $G = (\{S, S_1, S_2\}, \{a, b\}, \{S \diamondsuit S_1 S_2, S_1 \diamondsuit a S_1 b | \diamondsuit, S_2 \diamondsuit b S_2 a\}, S).$

c. Closure under Kleene's star (closure * and positive closure ⁺) of CFL's L_1 : Let $L = \{a\}^*$ (or $L = \{a\}^+$) and $s(a) = L_1$. Then $s(L) = L_1^*$ (or $s(L) = L_1^+$). Example: $L_{1} = \{a^{n}b^{n} \mid n \diamondsuit 0\} \ (L_{1})^{*} = \{a^{\{n1\}}b^{\{n1\}} \dots a^{\{nk\}}b^{\{nk\}} \mid k \diamondsuit 0 \text{ and } ni \diamondsuit 0 \text{ for all } i\}$ $L_{2} = \{a^{\{n2\}} \mid n \diamondsuit 1\}, \ (L_{2})^{*} = a^{*}$

How t o get grammar for $(L_1)^*$:

Add new start symbol S and rules S \diamondsuit SS₁ | \diamondsuit .

The grammar for $(L_1)^*$ is G = (V, T, P, S), where $V = V_1 \diamondsuit \{S\}$, $S \diamondsuit V_1$, $P = P_1 \diamondsuit \{S \diamondsuit SS_1 | \diamondsuit \}$

d. Closure under homomorphism of CFL L_i for every a_i

Suppose L is a CFL over alphabet a and h is a homomorphism on \oiint Let s be a substitution that replaces every a \oiint{a} , by h(a). ie s(a) = {h(a)}. Then h(L) = s(L). ie h(L) = {h(a_1)...h(a_k) | k \textcircled{a} 0} where h(a_i) is a homomorphism for every $a_i \textcircled{a}$.

III. Closure under

IV. Reversal:

L is a CFL, so L^{R} is a CFL. It is enough to reverse each production of a CFL for L, i.e., to substitute each production $A \diamondsuit A \diamondsuit A^{R}$.

IV. Intersection:

The CFL"s are not closed under intersection

Example:

The language $L = \{0^n 1^n 2^n \mid n \diamondsuit 1\}$ is not context-free. But $L_1 = \{0^n 1^n 2^i \mid n \diamondsuit 1, i \diamondsuit 1\}$ is a CFL and $L_2 = \{0^i 1^n 2^n \mid n \diamondsuit 1, i \diamondsuit 1\}$ is also a CFL. But L = L1 L₂.

However, $L = L_1 \otimes_{L^2$, thus intersection of CFL"'s is not CFL

Intersection of

a. CFL and Regular Language:

Theorem: If L is CFL and R is a regular language, then $L \otimes R$ is a CFL.

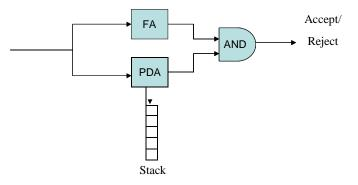


Figure 1: PDA for $L \cap R$

Proof:

 $P = (Q_P, \diamondsuit, \diamondsuit, \diamondsuit, \diamondsuit, q_P, Z_0, F_P)$ be PDA to accept L by final state. Let $A = (Q_A, \diamondsuit, \diamondsuit, q_A, q_A, F_A)$ for DFA to accept the Regular Language R. To get L R, we have to run a Finite Automata in parallel with a push down automata as shown in figure 1. Construct PDA $P \diamondsuit = (Q, \diamondsuit, \diamondsuit, q_o, Z_0, F)$ where

- $\mathbf{Q} = (\mathbf{Q}_{\mathbf{p}} \mathbf{X} \mathbf{Q}_{\mathbf{A}})$
- $q_o = (q_p, q_A)$
- $F = (F_P X F_A)$
- \diamondsuit is in the form $\diamondsuit((q, p), a, X) = ((r, s), g)$ such that
 - 1. s = (p, a)
 - 2. (r, g) is in (q, a, X)

That is for each move of PDA P, we make the same move in PDA P \diamondsuit and also we carry along the state of DFA A in a second component of P \diamondsuit . P \diamondsuit accepts a string w if and only if both P and A accept w. ie w is in L \diamondsuit R. The moves $((q_p, q_A), w, Z) | -*P \diamondsuit ((q, p), \diamondsuit)$ are possible if and only if $(q_p, w, Z) | -*P$ (q, \diamondsuit) moves and $p = \diamondsuit^*(q_A, w)$ transitions are possible.

CFL and RL properties:

Theorem: The following are true about CFL's L, L₁, and L₂, and a regular language R.

1. Closure of CFL's under set-difference with a regular language.

2.

ie

1. L - R is a CFL.

Proof:

R is regular and regular language is closed under complement. So R^{C} is also regular. We know that L - R = L $\bigotimes R^{C}$. We have already proved the closure of intersection of a CFL and a regular language. So CFL is closed under set difference with a Regular language.

2. CFL is not closed under complementation

L^C is not necessarily a CFL

Proof:

Assume that CFLs were closed under complement. ie if L is a CFL then L^{C} is a CFL. Since CFLs are closed under union, $L_{1}^{C} \diamondsuit L_{2}^{C}$ is a CFL. By our assumption ($L_{1}^{C} \diamondsuit L_{2}^{C}$)^C is a CFL. But ($L_{1}^{C} \diamondsuit L_{2}^{C}$)^C = $L_{1} \diamondsuit L_{2}$, which we just showed isn"t necessarily a CFL. Contradiction! . So our assumption is false. CFL is not closed under complementation.

CFLs are not closed under set-difference.

ie $L_1 - L_2$ is not necessarily a CFL.

Proof:

Let $L1 = \clubsuit^* - L$. \clubsuit is regular and is also CFL. But $\clubsuit - L = L^C$. If CFLs were closed under set difference, then $\clubsuit^* - L = L^C$ would always be a CFL. But CFL's are not closed under complementation. So CFLs are not closed under set-difference.

Unit 6: Recommended Question

1. Using pumping lemma for CFL prove that below languages are not context free

- 1. $\{0^p \mid p \text{ is a prime}\}$
- 2. $\{a^{n}b^{n}c^{i} | i \diamondsuit n\}$

2. Eliminate the non-generating symbols from $S \rightarrow aS | A | C, A \rightarrow a, B \rightarrow aa$, C->aCb 3. Eliminate non-reachable symbols from G= ({S, A}, {a}, {S \rightarrow a, A \rightarrow a}, S)

4.Draw the dependency graph as given above. A is non-reachable from S. After eliminating A, $G1=(\{S\}, \{a\}, \{S \rightarrow a\}, S)$

5. Eliminate non-reachable symbols from S \rightarrow aS | A, A \rightarrow a, B \rightarrow aa

6. Eliminate useless symbols from the grammar with productions S \rightarrow AB | CA, B \rightarrow BC | AB, A \rightarrow a, C \rightarrow AB | b

7. Eliminate useless symbols from the grammar

$$P= \{S \rightarrow aAa, A \rightarrow Sb \mid bCC, C \rightarrow abb, E \rightarrow aC\}$$

$$\begin{split} P &= \{ S \rightarrow aBa \mid BC, A \rightarrow aC \mid BCC, C \rightarrow a, B \rightarrow bcc, D \rightarrow E, E \rightarrow d \} \\ P &= \{ S \rightarrow aAa, A \rightarrow bBB, B \rightarrow ab, C \rightarrow aB \} \\ P &= \{ S \rightarrow aS \mid AB, A \rightarrow bA, B \rightarrow AA \} \end{split}$$

- 8. Define context free grammar.
- 9. Explain properties of context free grammar
- 10. Define Chomsky normal form
- 11. Define grebech normal form
- 12. State and prove pumping lemma thorem

UNIT -7: INTRODUCTION TO TURING MACHINES

- 7.1 problems that computers cannot solve
- 7.2 The turing machine
- 7.3 programming techniques for turing machines
- 7.4 extensions to the basic turing machines
- 7.5 turing machines and computers

7.1 :Problems that computers cannot solve **Definition**:

A Turing Machine (TM) is an abstract, mathematical model that describes what can and cannot be computed. A Turing Machine consists of a tape of infinite length, on which input is provided as a finite sequence of symbols. A *head* reads the input tape. The Turing Machine starts at "start state" S_0 . On reading an input symbol it optionally replaces it with another symbol, changes its internal state and moves one cell to the right or left.

7.2 The Turing machine

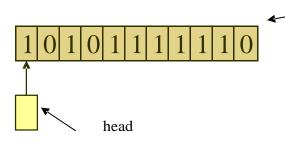
Definition:

A Turing Machine (TM) is an abstract, mathematical model that describes what can and cannot be computed. A Turing Machine consists of a tape of infinite length, on which input is provided as a finite sequence of symbols. A *head* reads the input tape. The Turing Machine starts at "start state" S_0 . On reading an input symbol it optionally replaces it with another symbol, changes its internal state and moves one cell to the right or left.

Notation for the Turing Machine :

$TM = \langle S, T, S_0, \diamondsuit, H \rangle$ where	· ,					
S	is a set of TM states					
Т	is a set of tape symbols					
S ₀	is the start state					
H♦S	is a set of halting states					
�: S x T �S x T x {L,R}	is the transition function					
$\{L,R\}$	is direction in which the head moves					
L: Left R: Right						

input symbols on infinite length tape



The Turing machine model uses an infinite tape as its unlimited memory. (This is important because it helps to show that there are tasks that these machines cannot perform, even though unlimited memory and unlimited time is given.) The input symbols occupy some of the tape"s cells, and other cells contain blank symbols.

Some of the characteristics of a Turing machine are:

- 1. The symbols can be both read from the tape and written on it.
- 2. The TM head can move in either directions Left or Right.
- 3. The tape is of infinite length
- 4. The special states, Halting states and Accepting states, take immediate effect.

Turing Machine U+1:

Given a string of 1s on a tape (followed by an infinite number of 0s), add one more 1 at the end of the string.

Input : #111100000000...... ↓ Output : #1111100000000......

Initially the TM is in Start state S_0 . Move right as long as the input symbol is 1. When a 0 is encountered, replace it with 1 and halt.

Transitions: $(S_0, 1) \longrightarrow (S_0, 1, R)$ $(S_0, 0) \longrightarrow (h, 1, STOP)$

TM Example 2 :

TM: X-Y

Given two unary numbers x and y, compute |x-y| using a TM. For purposes of simplicity we shall be using multiple tape symbols.

Ex: 5(11111) - 3(111) = 2(11)#11111b1110000..... #___11b___000....

a) Stamp out the first 1 of x and seek the first 1 of y.

 $\begin{array}{cccc} (S_0, 1) & \longrightarrow & (S_1, _, R) \\ (S_0, b) & \longrightarrow & (h, b, STOP) \\ (S_1, 1) & \longrightarrow & (S_1, 1, R) \\ (S_1, b) & \longrightarrow & (S_2, b, R) \end{array}$

b) Once the first 1 of y is reached, stamp it out. If instead the input ends, then y has finished. But in x, we have stamped out one extra 1, which we should replace. So, go to some state s5 which can handle this.

(S ₂ , 1)	\rightarrow (S ₃ , _, L)
(S ₂ ,_)	\rightarrow (S ₂ , _, R)
$(S_2, 0)$	\rightarrow (S ₅ , 0, L)

c) State s3 is when corresponding 1s from both x and y have been stamped out. Now go back to x to find the next 1 to stamp. While searching for the next 1 from x, if we reach the head of tape, then stop.

(S ₃ , _)	\rightarrow	(S ₃ , _, L)
(S ₃ ,b)	\rightarrow	(S ₄ , b, L)
(S ₄ , 1)	\rightarrow	(S ₄ , 1, L)
(S ₄ , _)	\rightarrow	(S ₀ , _, R)

 $(S_4, \#) \longrightarrow (h, \#, STOP)$

d) State s5 is when y ended while we were looking for a 1 to stamp. This means we have stamped out one extra 1 in x. So, go back to x, and replace the blank character with 1 and stop the process.

 $\begin{array}{rcl} (S_5,_) & \longrightarrow & (S_5,_,L) \\ (S_5,b) & \longrightarrow & (S_6,b,L) \\ (S_6,1) & \longrightarrow & (S_6,1,L) \\ (S_6,_) & \longrightarrow & (h,1,STOP) \end{array}$

Solved examples:

<u>TM Example 1:</u> Design a Turing Machine to recognize $0^n 1^n 2^n$ ex: #000111222_____

Step 1: Stamp the first 0 with X, then seek the first 1 and stamp it with Y, and then seek the first 2 and stamp it with Z and then move left.

$$(\mathbf{S}, \mathbf{0}) \rightarrow (\mathbf{S}, \mathbf{X}\mathbf{R})$$
$$(\mathbf{S}, \mathbf{0}) \rightarrow (\mathbf{S}, \mathbf{0}, \mathbf{R})$$
$$(\mathbf{S}, \mathbf{1}) \rightarrow (\mathbf{S}, \mathbf{Y}\mathbf{R})$$
$$(\mathbf{S}, \mathbf{1}) \rightarrow (\mathbf{S}, \mathbf{1}, \mathbf{R})$$
$$(\mathbf{S}, \mathbf{2}) \rightarrow (\mathbf{S}, \mathbf{Z}\mathbf{L})$$

$$\begin{split} S_0 &= Start \ State, \ seeking \ 0, \ stamp \ it \ with \ X \\ S1 &= Seeking \ 1, \ stamp \ it \ with \ Y \\ S2 &= Seeking \ 2, \ stamp \ it \ with \ Z \end{split}$$

Step 2: Move left until an X is reached, then move one step right.

 $(\mathcal{S}, \mathbf{1}) \rightarrow (\mathcal{S}, \mathbf{1}, \mathbf{L})$ $(\mathcal{S}, \mathcal{Y}) \rightarrow (\mathcal{S}, \mathcal{YL})$ $(\mathcal{S}, \mathbf{0}) \rightarrow (\mathcal{S}, \mathbf{0}, \mathbf{L})$ $(\mathcal{S}, \mathcal{X}) \rightarrow (\mathcal{S}, \mathcal{XR})$

S3 = Seeking X, to repeat the process.

Step 3: Move right until the end of the input denoted by $blank(_)$ is reached passing through X Y Z s only, then the accepting state S_A is reached.

$$(\mathbf{S}, \mathbf{Y} \rightarrow (\mathbf{S}, \mathbf{Y} \mathbf{R})$$
$$(\mathbf{S}, \mathbf{Y} \rightarrow (\mathbf{S}, \mathbf{Y} \mathbf{R})$$
$$(\mathbf{S}, \mathbf{Z}) \rightarrow (\mathbf{S}, \mathbf{Z} \mathbf{R})$$
$$(\mathbf{S}, \mathbf{Z}) \rightarrow (\mathbf{S}, \mathbf{Z} \mathbf{R})$$

S4 = Seeking blank

These are the transitions that result in halting states.

 $(\mathcal{S}, \mathbf{1}) \rightarrow (h, \mathbf{1}, \mathcal{SOP})$ $(\mathcal{S}, \mathbf{2}) \rightarrow (h, \mathbf{2}, \mathcal{SOP})$ $(\mathcal{S}, \mathbf{1}) \rightarrow (\mathcal{S}, \mathcal{SOP})$ $(\mathcal{S}, \mathbf{2}) \rightarrow (h, \mathbf{1}, \mathcal{SOP})$ $(\mathcal{S}, \mathbf{2}) \rightarrow (h, \mathbf{2}, \mathcal{SOP})$ $(\mathcal{S}, \mathbf{2}) \rightarrow (h, \mathbf{2}, \mathcal{SOP})$ $(\mathcal{S}, \mathbf{2}) \rightarrow (h, \mathbf{2}, \mathcal{SOP})$

TM Example 2 : Design a Turing machine to accept a Palindrome

ex: #1011101_____.

Step 1: Stamp the first character (0/1) with _, then seek the last character by moving till a _ is reached. If the last character is not 0/1 (as required) then halt the process immediately.

$$(\mathcal{S}, \mathbf{0}) \rightarrow (\mathcal{S}_{,R})$$
$$(\mathcal{S}, \mathbf{1}) \rightarrow (\mathcal{S}_{,R})$$
$$(\mathcal{S}, \mathbf{1}) \rightarrow (\mathcal{S}_{,L})$$
$$(\mathcal{S}, \mathbf{1}) \rightarrow (h, \mathbf{1}, \mathcal{S}OP)$$
$$(\mathcal{S}, \mathbf{0}) \rightarrow (\mathcal{S}, \mathcal{O})$$

Dept of CSE,SJBIT

Step 2: If the last character is 0/1 accordingly, then move left until a blank is reached to start the process again.

$$(\mathbf{S}, \mathbf{0}) \rightarrow (\mathbf{S}_{,L})$$
$$(\mathbf{S}, \mathbf{1}) \rightarrow (\mathbf{S}, \mathbf{1}, L)$$
$$(\mathbf{S}, \mathbf{0}) \rightarrow (\mathbf{S}, \mathbf{0}, L)$$
$$(\mathbf{S}, \mathbf{0}) \rightarrow (\mathbf{S}, \mathbf{0}, L)$$
$$(\mathbf{S}, \mathbf{1}) \rightarrow (\mathbf{S}_{,R})$$
$$(\mathbf{S}, \mathbf{1}) \rightarrow (\mathbf{S}, \mathbf{1}, L)$$
$$(\mathbf{S}, \mathbf{0}) \rightarrow (\mathbf{S}, \mathbf{0}, L)$$
$$(\mathbf{S}, \mathbf{0}) \rightarrow (\mathbf{S}, \mathbf{0}, L)$$

Step 3 : If a blank (_) is reached when seeking next pair of characters to match or when seeking a matching character, then accepting state is reached.

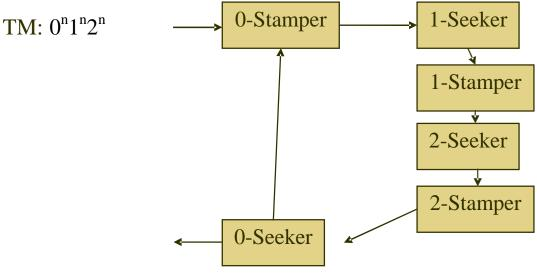
$$(\mathbf{S}, \mathbf{S}, \mathbf{S$$

The sequence of events for the above given input are as follows:

Modularization of TMs

Designing complex TM s can be done using modular approach. The main problem can be divided into sequence of modules. Inside each module, there could be several state transitions.

For example, the problem of designing Turing machine to recognize the language $0^n 1^n 2^n$ can be divided into modules such as 0-stamper, 1-stamper, 0-seeker, 1-seeker, 2-seeker and 2-stamper. The associations between the modules are shown in the following figure:



 $Load \rightarrow Decode \rightarrow Execute \rightarrow Store$

Universal Turing Machine

A Universal Turing Machine UTM takes an encoding of a TM and the input data as its input in its tape and behaves as that TM on the input data.

A TM spec could be as follows:

TM = (S,S0,H,T,d)Suppose, S={a,b,c,d}, S0=a, H={b,d} T={0,1} Δ : (a,0) (b,1,R), (a,1) (c,1,R), (c,0) (d,0,R) and so on then TM spec: \$abcd\$a\$bd\$01\$a0b1Ra1c1Rc0d0R...... where \$ is delimiter

This spec along with the actual input data would be the input to the UTM. This can be encoded in binary by assigning numbers to each of the characters appearing in the TM spec.

The encoding can be as follows:

\$:0000	0:0101
a : 0001	1:0110
b : 0010	L:0111
c:0011	R : 1000
d : 0100	

So the TM spec given in previous slide can be encoded as:

0000.0001.0010.0011.0100.0000.0001.0000.0010.0100

Hence TM spec can be regarded just as a number.

Sequence of actions in UTM: Initially UTM is in the start state S0.

- Load the input which is TM spec.
- Go back and find which transition to apply.
- Make changes, where necessary.
- Then store the changes.
- Then repeat the steps with next input.

Hence, the sequence goes through the cycle:

 \rightarrow Load \rightarrow Decode \rightarrow Execute \rightarrow Store \rightarrow

7.3 : Extensions to Turing Machines

Proving Equivalence

For any two machines M_1 from class C_1 and M_2 from class C_2 :

 M_2 is said to be at least as expressive as M_1 if $L(M_2) = L(M_1)$ or if M_2 can *simulate* M_1 .

 M_1 is said to be at least as expressive as M_2 if $L(M_1) = L(M_2)$ or if M_1 can simulate M_2 .

Composite Tape TMs

Track 0	0	1	1	0	1	0	1	0	0	•••	
	0	0	1	1	1	1	1	1	0	•••	
Track 1											

A composite tape consists of many *tracks* which can be read or written *simultaneously*.

A composite tape TM (CTM) contains more than one tracks in its tape.

Equivalence of CTMs and TMs

A CTM is simply a TM with a complex alphabet..

 $T = \{a, b, c, d\}$ $T^{"} = \{00, 01, 10, 11\}$

Turing Machines with Stay Option

Turing Machines with stay option has a third option for movement of the TM head: left, right or *stay*.

$$STM = \langle S, T, \diamondsuit, s_0, H \rangle$$

♦: S x T à S x T x {L, R, S}

Equivalence of STMs and TMs

 $\mathbf{STM} = \mathbf{TM}$:

Just don"t use the S option...

TM = STM:

For L and R moves of a given STM build a TM that moves correspondingly L or R...

TM = STM:

For S moves of the STM, do the following: 1.Move right, 2.Move back left without changing the tape 3.STM: $\diamondsuit(s,a) \mid --(s``,b,S)$

TM: $(s,a) \mid --(s'''', b, R)$ $(s'''', *) \mid --(s'', *, L)$

2-way Infinite Turing Machine

In a 2-way infinite TM (2TM), the tape is infinite on both sides. There is no # that delimits the left end of the tape.

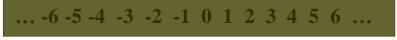
Equivalence of 2TMs and TMs

2TM = TM:

Just don"t use the left part of the tape...

TM = 2TM:

Simulate a 2-way infinite tape on a one-way infinite tape...



0 -1 1 -2 2 -3 3 -4 4 -5 5 ...

Multi-tape Turing Machines

A multi-tape TM (MTM) utilizes many tapes.



Equivalence of MTMs and TMs

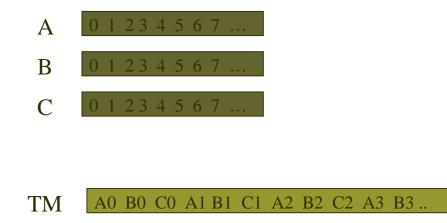
MTM = TM:

Use just the first tape...

TM = MTM:

Reduction of multiple tapes to a single tape.

Consider an MTM having *m* tapes. A single tape TM that is equivalent can be constructed by reducing *m* tapes to a single tape.



Non-deterministic TM

```
A non-deterministic TM (NTM) is defined as:
NTM = \langle S, T, s_0, \diamondsuit, H \rangle
```

where \mathbf{O} : S x T à2^{SxTx{L,R}}

Ex: (s_2,a) à { (s_3,b,L) (s_4,a,R)}

Equivalence of NTMs and TMs

A "concurrent" view of an NTM:

(s₂,a) à {(s₃,b,L) (s₄,a,R)} è at (s₂,a), two TMs are spawned: (s₂,a) à (s₃,b,L) (s₂,a) à (s₄,a,R)

UNIT-7

Recommended question:

- Define Turing machine
- Explain multi-tape Turing machine
- Explain un decidability
- What is halting problems

Unit-8:Undesirability

- 8.1: A language that is not recursively enumerable
- 8.2: a un decidable problem that is RE
- 8.3: Posts correspondence problem
- 8.4: other undecidable problem

8.1: A language that is not recursively enumerable

Decidable

A problem P is *decidable* if it can be solved by a Turing machine T that always halt. (We say that P has an effective algorithm.)

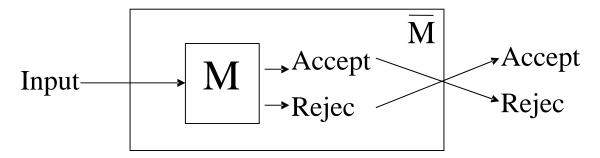
Note that the corresponding language of a decidable problem is *recursive*. Undecidable

A problem is *undecidable* if it cannot be solved by any Turing machine that halts on all inputs.

Note that the corresponding language of an undecidable problem is *non-recursive*. Complements of Recursive Languages

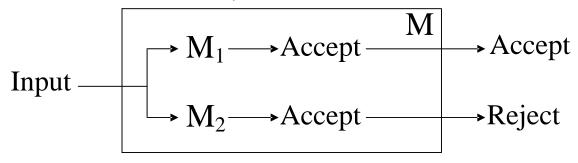
Theorem: If L is a recursive language, L is also recursive.

Proof: Let M be a TM for L that always halt. We can construct another TM M from M for L that always halts as follows:



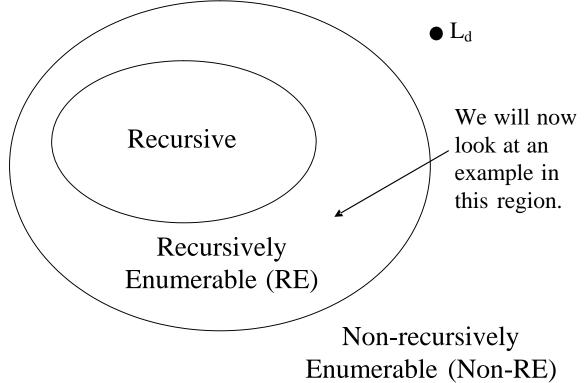
Complements of RE Languages

Theorem: If both a language L and its complement L are RE, L is recursive. **Proof**: Let M1 and M2 be TM for L and L respectively. We can construct a TM M from M1 and M2 for L that always halt as follows:



A Non-recursive RE Language

- We are going to give an example of a RE language that is not recursive, i.e., a language L that can be accepted by a TM, but there is no TM for L that always halt.
- Again, we need to make use of the binary encoding of a TM.



A Non-recursive RE Language

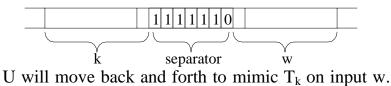
- Recall that we can encode each TM uniquely as a binary number and enumerate all TM^{*}'s as T1, T2, ..., Tk, ... where the encoded value of the kth TM, i.e., Tk, is k.
- Consider the language Lu: Lu = {(k, w) | Tk accepts input w} This is called the *universal language*.

Universal Language

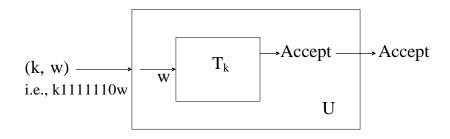
- Note that designing a TM to recognize Lu is the same as solving the problem of *given k and w, decide whether Tk accepts w as its input.*
- We are going to show that Lu is RE but non-recursive, i.e., Lu can be accepted by a TM, but there is no TM for Lu that always halt.

Universal Turing Machine

- To show that L_u is RE, we construct a TM U, called the *universal Turing machine*, such that L_u = L(U).
- U is designed in such a way that given k and w, it will mimic the operation of T_k on input w:



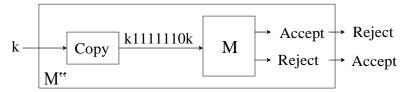
Universal Turing Machine



Why cannot we use a similar method to construct a TM for L_d ?

Universal Language

- Since there is a TM that accepts L_u, L_u is RE. We are going to show that L_u is nonrecursive.
- If L_u is recursive, there is a TM M for L_u that always halt. Then, we can construct a TM M^{**} for L_d as follows:



A Non-recursive RE Language

- Since we have already shown that Ld is non-recursively enumerable, so M^{**} does not exist and there is no such M.
- Therefore the universal language is recursively enumerable but non-recursive.

Halting Problem

Consider the halting problem: *Given* (*k*,*w*), *determine if Tk halts on w*. It''s corresponding language is:

 $Lh = \{ (k, w) | Tk halts on input w \}$

The halting problem is also undecidable, i.e., Lh is non-recursive. To show this, \rightarrow we can make use of the universal language problem.

We want to show that if the halting problem can be solved (decidable), the universal language problem can also be solved.

 \rightarrow So we will try to reduce an instance (a particular problem) in Lu to an instance in Lh in such a way that if we know the answer for the latter, we will know the answer for the former.

Class Discussion

Consider a particular instance (k,w) in Lu, i.e., we want to determine if Tk will accept w. <u>Construct</u> an instance I=(k'',w'') in Lh from (k,w) so that if we know whether Tk'' will halt on w'', we will know whether Tk will accept w. Halting Problem

Therefore, if we have a method to solve the halting problem, we can also solve the universal language problem. (Since for any particular instance I of the universal language problem, we can construct an instance of the halting problem, solve it and get the answer for I.) However, since the universal problem is undecidable, we can conclude that the halting problem is also undecidable.

Modified Post Correspondence Problem

- We have seen an undecidable problem, that is, given a Turing machine M and an input w, determine whether M will accept w (universal language problem).
- We will study another undecidable problem that is not related to Turing machine directly.

Given two lists A and B:

 $A = w1, w2, ..., wk \quad B = x1, x2, ..., xk$

The problem is to determine if there is a sequence of one or more integers i1, i2, ..., im such that:

w1wi1wi2...wim = x1xi1xi2...xim

(wi, xi) is called a corresponding pair.

Example			
	А	В	
i	Wi	Xi	
1	11	1	
2	1	111	
3	0111	10	
4	10	0	

This MPCP instance has a solution: 3, 2, 2, 4: $w_1w_3w_2w_2w_4 = x_1x_3x_2x_2x_4 = 1101111110$

8.2: a un decidable problem that is RE

Undecidability of PCP

To show that MPCP is undecidable, we will reduce the universal language problem (ULP) to MPCP:

> Universal Language \longrightarrow A mapping MPCP Problem (ULP)

If MPCP can be solved, ULP can also be solved. Since we have already shown that ULP is undecidable, MPCP must also be undecidable.

Mapping ULP to MPCP

- Mapping a universal language problem instance to an MPCP instance is not as easy.
- In a ULP instance, we are given a Turing machine M and an input w, we want to determine if M will accept w. To map a ULP instance to an MPCP instance success-fully, the mapped MPCP instance should have a solution if and only if M accepts w.

Mapping ULP to MPCPULP instanceMPCP instanceGiven:
(T,w)Construct an
MPCP instanceTwo lists:
A and B

If T accepts w, the two lists can be matched. OtherwCSE, the two lists cannot be matched.

Mapping ULP to MPCP

- We assume that the input Turing machine T:
 - Never prints a blank
 - Never moves left from its initial head position.
- These assumptions can be made because:
 - **Theorem** (p.346 in Textbook): Every language accepted by a TM M2 will also be accepted by a TM M1 with the following restrictions: (1) M1st head never moves left from its initial position. (2) M1 never writes a blank.

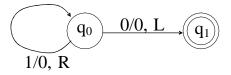
Mapping ULP to MPCP

Given T and w, the idea is to map the transition function of T to strings in the two lists in such a way that a matching of the two lists will correspond to \underline{a} concatenation of the tape contents at each time step. We will illustrate this with an example first.

Example of ULP to MPCP

• Consider the following Turing machine:

 $T = (\{q_0, q_1\}, \{0,1\}, \{0,1,\#\}, \Delta, q_0, \#, \{q_1\})$



$$\Delta(q_0,1)=(q_0,0,R)$$
 $\Delta(q_0,0)=(q_1,0,L)$

• Consider input w=110.

Example of ULP to MPCP

- Now we will construct an MPCP instance from T and w. There are <u>five</u> types of strings in list A and B:
- Starting string (<u>first pair</u>):

List A	List B
#	#q ₀ 110#

Example of ULP to MPCP

• Strings from the transition function Δ :

List A	List B		
$q_0 1$	$0q_0$ (from $\Delta(q_0,1)=(q_0,0,R)$)		
$0q_{0}0$	$q_100 \text{ (from } \Delta(q_0,0)=(q_1,0,L))$		
$1q_{0}0$	$q_1 10 \text{ (from } \Delta(q_0, 0) = (q_1, 0, L))$		

Example of ULP to MPCP

• Strings for copying:

List A	List B
#	#
0	0
1	1

Example of ULP to MPCP

• Strings for consuming the tape symbols at the end:

List A	List B		List A List B		
0q1	q 1		0q11	C	q1
1q1	q1		1q10		1
q10	q1		0q10	C	- 1
q11	q1		1q10	C	- 1
Example of Ul	LP to M	IPCP			
 Ending 	string:				
-	-	List A	List B		
		q1##		#	

Now, we have constructed an MPCP instance Example of ULP to MPCP

Entample of	o Li to nii oi		
List A List I	<u>3</u>	List A List	<u>t B</u>
1. #	#q0110)# 9.	0q1 q1
2. q01	0q0	10. 1q1	q1
3. 0q00	q100	11. q10	q1
4. 1q00	q110	12. q11	q1
5. #	#	13. 0q11	q1
6. 0	0	14.	1q10 q1
7. 1	1	15.	0q10 q1
8. q1#	# #	16. 1q10	q1
Example of ULP to MPCP			

Example of ULP to MPCP

• This ULP instance has a solution:

 $q_0 110 \rightarrow 0 q_0 10 \rightarrow 0 0 q_0 0 \rightarrow 0 q_1 00$ (halt)

• Does this MPCP instance has a solution? List A:

 $\frac{1}{2} = \frac{1}{2} = \frac{1}$

List B:

 $\# \ q_0 \ 1 \ 1 \ 0 \ \# \ 0 \ q_0 \ 1 \ 0 \ \# \ 0 \ q_0 \ 0 \ \# \ 0 \ q_1 \ 0 \ \# \ q_1 \ 0 \ \# \ q_1 \ \ q_1 \ q_1 \ \ q_$

The solution is the sequence of indices:

2, 7, 6, 5, 6, 2, 6, 5, 6, 3, 5, 15, 6, 5, 11, 5, 8

Class Discussion

Consider the input w = 101. Construct the corresponding MPCP instance I and show that T will accept w by giving a solution to I.

Class Discussion (cont"d)

List A	List B	<u>List A</u>	<u>List B</u>
1. #	#q ₀ 101#	9. 0q ₁	\mathbf{q}_1
2. $q_0 1$	$0q_0$	10. $1q_1$	q_1
3. $0q_00$	$q_1 00$	11. $q_1 0$	q_1
4. $1q_00$	q ₁ 10	12. q ₁ 1	\mathbf{q}_1
5. #	#	13. 0q ₁ 1	q_1
6. 0	0	14. $1q_10$	q_1
7. 1	1	15. $0q_10$	q_1
8. q ₁ ##	#	16. $1q_10$	q_1

Mapping ULP to MPCP

- We summarize the mapping as follows. Given T and w, there are five types of strings in list A and B:
- Starting string (first pair):

List A List B

#q0w#

where q0 is the starting state of T.

Mapping ULP to MPCP

• Strings from the transition function Δ :

List A List I	В	
qX	Yp	from $\Delta(q,X)=(p,Y,R)$
ZqX	pZY	from $\Delta(q,X)=(p,Y,L)$
q#	Yp#	from $\Delta(q,\#)=(p,Y,R)$
Zq#	pZY#	from $\Delta(q,\#)=(p,Y,L)$

where <u>Z is any tape symbol except the blank</u>.

Mapping ULP to MPCP

• Strings for copying:

List A List B X X

where X is any tape symbol (including the blank).

Mapping ULP to MPCP

• Strings for consuming the tape symbols at the end:

List A	List B	
Xq		q
qY		q
XqY		q

where q is an accepting state, and each X and Y is any tape symbol except the blank.

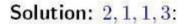
Mapping ULP to MPCP

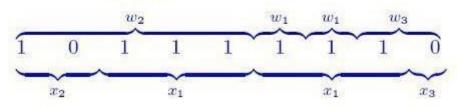
Ending string: List A List B q## # where q is an accepting state.

• Using this mapping, we can prove that the original ULP instance has a solution if and only if the mapped MPCP instance has a solution. (Textbook, p.402, Theorem 9.19)

8.3 Post's Correspondence Problem (PCP) Input: Two sequences, A = w1; : : : ;wk and B = x1; : : : ; xk, where each wi and xi is a string over some alphabet §. Question: Is there a sequence i1; : : : ; im such that $1 \cdot ij \cdot k$ for $1 \cdot j \cdot m$ and wi1 ¢ ¢ ¢wim = xi1 ¢ ¢ ¢ xim?

Example: A = 1; 10111; 10 B = 111; 10; 0





Given $v \in \{0,1\}^*$, consider the following instance of MPCP:

- Let $w_1 = \$$ and $x_1 = \$q_0v\$$.
- For each $X \in \Gamma \cup \{\$\}$, include the pair $\langle X, X \rangle$.
- For all $q \in Q F$, $p \in Q$, X, Y, $Z \in \Gamma$, include
 - $\langle aX | Y n \rangle \text{ if } \delta(a | X) = \langle n | Y | R \rangle.$
- $-\langle qX, Yp \rangle$ if $\delta(q, X) = (p, Y, R)$;
- $\langle ZqX, pZY \rangle$ and $\langle \$qX, \$qBY \rangle$ if $\delta(q, X) = (p, Y, L);$
- $\langle q\$, Yp\$ \rangle$ if $\delta(q, B) = (p, Y, R)$;

- $\langle Zq\$, pZY\$ \rangle$ and $\langle \$q\$, \$pBY\$ \rangle$ if $\delta(q, B) = (p, Y, L).$

• For each $q \in F$, $X \in \Gamma$, include $\langle Xq, q \rangle$, $\langle qX, q \rangle$, and $\langle q$ \$\$,\$ \rangle .

It can be shown that this instance has a solution iff $v \in L_U$.

Note that this instance has alphabet

 $Q \cup \Gamma \cup \{\$\}$, which is independent of v.

MPCP \leq PCP:

Let (A, B) be an instance of MPCP over Σ , and let * and \$ be distinct symbols not in Σ .

From $A = w_1, \ldots, w_k$, we construct $A' = w'_1, \ldots, w'_{k+1}$ as follows:

- Insert * after each symbol in w_1, \ldots, w_k .
- Also, insert * before the first symbol in w_1 .
- Let $w'_{k+1} =$ \$.

From $B = x_1, \ldots, x_k$, we construct $B' = x'_1, \ldots, x'_{k+1}$ as follows:

- Insert * before each symbol in x_1, \ldots, x_k .
- Let $x'_{k+1} = *$ \$.

It is easily seen that (A, B) has a solution for MPCP iff (A', B') has a solution for PCP.

The construction is clearly computable.

8.4: other undecidable problem

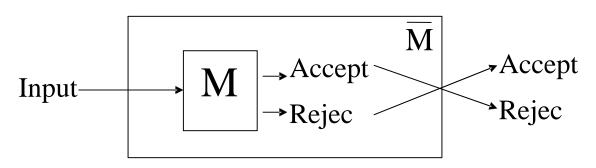
A problem P is *decidable* if it can be solved by a Turing machine T that always halt. (We say that P has an effective algorithm.)

Note that the corresponding language of a decidable problem is *recursive*. Undecidable

A problem is *undecidable* if it cannot be solved by any Turing machine that halts on all inputs.

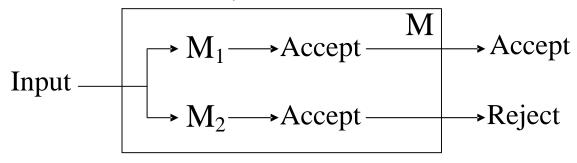
Note that the corresponding language of an undecidable problem is *non-recursive*. Complements of Recursive Languages

Theorem: If L is a recursive language, L is also recursive. **Proof**: Let M be a TM for L that always halt. We can construct another TM M from M for L that always halts as follows:



Complements of RE Languages

Theorem: If both a language L and its complement L are RE, L is recursive. **Proof**: Let M1 and M2 be TM for L and L respectively. We can construct a TM M from M1 and M2 for L that always halt as follows:



Recommended questions:

Unit 8:

- 1. Explain briefly the following Halting problem
- 2. What is Post"s Correspondence problem
- 3. P.t If L is a recursive language, L is also recursive.
- 4. define undecidability, decidability